

Now that's the way to run a railroad®

In 2002, Bachmann has a number of exciting new products lined up that not only celebrate the grand tradition of American railroading, but also transport you to amazing new worlds.

This year, Bachmann invites you on a journey to the remarkable Island of Sodor. Once there, you can join Thomas the Tank Engine and his friends for many exciting railroad adventures. Bachmann is pleased to offer three readyto-run electric train sets and separate sale characters and accessories based on the *Thomas and Friends* television show, books, videos, and feature film. Recognized by children around the world, the *Thomas and Friends* characters have been instrumental in introducing children to the world of railroading for decades.


After your visit to the Island of Sodor, you can take another ride on the Hogwarts Express. In anticipation of the upcoming *Harry Potter and the Chamber of Secrets* film sequel, Bachmann has conjured up a new deluxe Hogwarts Express train set that includes both the mysterious Platform 9-3/4 and a die cast model of the Weasley's flying car. With the Hogwarts Express, railroaders and magicians alike can relive Harry Potter's journey from King's Cross Station to the Hogwarts School of Witchcraft and Wizardry.

Our premium *Spectrum*[®] line moves full speed ahead with an extensive selection of new locomotives and accessories. This year we're introducing several classic American steam locomotives into our HO line including a Baldwin 4-6-0 (in high and low boiler versions), as well as the long-awaited USRA 4-8-2 Heavy Mountain. Also new in HO is the GE E33 electric locomotive and a completely redesigned and retooled F40 PH diesel locomotive. Look for Amtrak's high-speed AcelaSM Express passenger train to arrive on N scale railroads this year, and On30 modelers can look forward to the new Two-Truck Shay, which is sure to continue our grand tradition of award-winning Shay locomotives.

We invite you to visit your local hobby retailer, and take advantage of the world's greatest hobby. Whether you want to capture the spirit of the American experience, or travel to lands of magic and make-believe, Bachmann has the perfect train for you.

Table of Contents

HO Scale	
Thomas and Friends Sets and Separate Sale	2
Train Sets	
Motive Power	
Rolling Stock	
E 7 Track and Accessing	20
<i>E-Z Track</i> [®] and Accessories	
Miniature Figures	35
Plasticville®, U.S.A. Building Kits	36
Accessories	
E-Z Mate® Couplers & E-Z Lube® Lubricants	40 41
N Scale	
Train Sets	
Motive Power	
Rolling Stock	50
E-Z Track [®] and Accessories	
Buildings and Accessories	
0	
O Scale	
Plasticville®, U.S.A. Building Kits and Accessories	59
Large Scale Big Haulers®	
Train Sets	66
Motive Power	
Rolling Stock	
Track & Accessories	88
Power Packs	
Spectrum [®] and Standard Line Power Packs	00
Spectrum and Standard Line Fower Facks	90
Spectrum [®] Products	
HO Scale	
Acela sm Express Train Set and Separate Sale	01
Train Sets	
Motive Power	
Heavyweight Passenger Cars	113
N Scale	
Acela sm Express Train Set and Separate Sale	118
Train Sets	
Motive Power	122
On30 Scale	
Train Sets	
Motive Power	
Rolling Stock	
0	150
Large Scale	
Motive Power	145





Deluxe Thomas with Annie and Clarabel

an E-Z Track[®] set Item No. 00644 Standard Pack: 3


Thomas the Tank Engine and his passenger coaches Annie and Clarabel have started on a magical journey across the faraway Island of Sodor. Meanwhile, back at the station, Sir Topham Hatt sends Harold the Helicopter and Bertie the Bus to keep an eye on Thomas to make sure he arrives on time. With our *Deluxe Thomas with Annie and Clarabel* train set, you can relive the stories seen in the *Thomas and Friends*[®] books, television shows, videos and feature film, or create your own railway adventures.

This ready-to-run train set includes:

- Thomas the Tank Engine with moving eyes
- Annie coach with international style hook and loop couplers
- Clarabel coach with international style hook and loop couplers
- Bertie the Bus
- Harold the Helicopter
- Sir Topham Hatt figure
- 56" x 38" oval of snap-fit *E-Z Track*[®] with 12 pieces of curved track, 3 pieces of straight track, and 1 straight plug-in terminal rerailer
- power pack
- illustrated instruction manual

GULLANE

© Gullane (Thomas) Limited 2002 Visit the Thomas & Friends web site at www.thomasthetankengine.com



Thomas with Annie and Clarabel

an E-Z Track[®] set Item No. 00642 Standard Pack: 3



Thomas and his loyal passenger coaches Annie and Clarabel are carrying a number of very important passengers, and you're invited in join in their travel fun! This HO scale electric train set is the perfect way to begin your *Thomas and Friends*[®] collection.

The set includes:

- Thomas the Tank Engine with moving eyes
- Annie coach with international style hook and loop couplers
- Clarabel coach with international style hook and loop couplers
- 36" circle of snap-fit *E-Z Track*[®] with 11 pieces of curved track and 1 curved plug-in terminal rerailer
- power pack
- illustrated instruction manual



Eyes look from side to side as locomotive moves down the track

NPM

Percy and the Troublesome Trucks

an E-Z Track[®] set Item No. 00643 Standard Pack: 3

The Troublesome Trucks are needed for a hauling job. Luckily, Percy the Small Engine is there to make sure the work gets done without the rascal freight cars causing too much mischief. This ready-to-run HO train set comes complete and ready-to-run.

The set includes:

- Percy the Small Engine with moving eyes
- Troublesome Truck #1 with international style hook and loop couplers
- Troublesome Truck #2 with international style hook and loop couplers
- 36" circle of snap-fit E-Z Track® with 11 pieces of curved track and 1 curved plug-in terminal rerailer
- power pack
- illustrated instruction manual







You can build your Thomas and Friends® collection one piece at a time with these separate sale accessories.



THOMAS the TANK ENGINE (with Moving Eyes) Item No. 58741 \$32.00



ANNIE COACH Item No. 76044 \$10.00



TROUBLESOME TRUCK #1 Item No. 77046 \$8.50 Standard Pack: 6



PERCY the SMALL ENGINE (with Moving Eyes) Item No. 58742 \$29.00

CLARABEL COACH

Item No. 76045

\$10.00



JAMES the RED ENGINE (with Moving Eyes) Item No. 58743 \$39.00



SIR TOPHAM HATT, the FAT CONTROLLER Item No. 42443 \$5.00



CRANKY the CRANE (with working crane action) Item No. 42444 \$20.00



HAROLD the HELICOPTER Item No. 42441 \$9.00 BERTIE the BUS Item No. 42442 \$9.00



11

WEASLEY FLYING CAR (die cast)

Note: Actual car requires imagination and hand power to "fly" and will vary from illustration shown

EN L

Chamber of Secrets Special Edition Hogwarts Express

the 1 max was not the 1 h

an E-Z Track® set Item No. 00646

Standard Pack: 3

It's a new semester at the Hogwarts School of Witchcraft and Wizardry, which means it's time for another ride aboard the *Hogwarts Express*. Only this time, Harry Potter and Ron Weasley miss their departure, so they follow the train in an amazing "flying" car. This fall, you can get to Hogwarts either by the "scarlet steam train" or flying car with our new *Special Edition Hogwarts Express*.

The Special Edition Hogwarts Express includes:

- scarlet steam locomotive and tender
- three passenger cars with international-style loop couplers
- die cast model of the Weasley's flying car
- scale model of Platform Nine and Three Quarters
- 56" x 38" oval of *E-Z Track*[®] including 12 pieces curved track, 3 pieces straight track and 1 plug-in terminal rerailer
- UL listed power pack
- and illustrated instruction manual



PLATFORM NINE and THREE QUARTERS

HARRY POTTER, characters, names, and all related indicia are trademarks of and © Warner Bros.





R

N

SE

12













The White Christmas® Express

an E-Z Track[®] set with E-Z Mate[®] Couplers Item No. 00609 Standard Pack: 3

Perfect for under-the-tree enjoyment, this set is festively decorated for a very Merry Christmas. The White Christmas® Express features Bachmann's exclusive *E-Z Track*® snap-fit track and roadbed system, plus:

- USRA 0-6-0 steam locomotive and tender with operating headlight
 gondola
- box car
- old-time combine
- 47" x 38" oval of *E-Z Track*[®] with 12 pieces curved track, 1 piece straight track and 1 plug-in terminal rerailer
- *E-Z Mate*[®] knuckle couplers
- UL listed power pack
- illustrated instruction manual



Overland Limited

an E-Z Track[®] set with E-Z Mate[®] couplers Item No. 00614 Standard Pack: 3

The biggest and the best for serious railroad enthusiasts. From a powerful 4-8-4 steam locomotive, to an impressive consist of nine cars, this set has it all! The *Overland Limited* comes complete with Bachmann's exclusive *E-Z Track*[®] snap-fit track and roadbed system, plus:

- Union Pacific 4-8-4 steam locomotive and tender with operating smoke and headlight features
- grain car
- 3 dome tank car
- flat car with logs
- center flow hopper
- open quad offset hopper
- 2 plug door box cars

- wood stock car
- wide vision caboose
- 65" x 38" oval E-Z Track[®] set with 12 pieces of curved track, 5 pieces of straight track and 1 plug-in terminal rerailer
- UL listed power pack
- illustrated instruction manual





63" x 45" Oval



McKinley Explorer

an E-Z Track[®] set with E-Z Mate[®] couplers Item No. 00624 Standard Pack: 3

Treating passengers to breathtaking views of the Alaskan wilderness in special vista-dome cars is the *McKinley Explorer*. Operating today from Anchorage to Fairbanks, and running through Denali National Park, this train's lucky riders might thrill to the sight of bear, moose, sheep and bald eagles.

The McKinley Explorer comes complete with:

- EMD GP40 diesel locomotive with operating headlight
- four full dome passenger cars (the Talkeetna, Kenai, Knik and Deshka, all named after Alaskan rivers)
- 63" x 45" oval of *E-Z Track*[®] including 16 pieces of 22" radius curved track, 3 pieces of straight track and 1 plug-in terminal rerailer
- UL listed power pack
- illustrated instruction manual







47" x 38" Oval

The FT diesel locomotive in this set has a diecast chassis and eight wheel drive.



North Pole Express

an E-Z Track[®] set with E-Z Mate[®] couplers Item No. 00633 Standard Pack: 3

Santa will be sure make it to your town in time for Christmas when he uses the *North Pole Express*. Powered by an EMD FT diesel locomotive, this proud addition to the North Pole & Southern railroad will rocket from town to town leaving toys for the children. With a contemporary holiday paint scheme on each of its cars, the *North Pole Express* is sure to be a favorite with your family.

This set includes:

- EMD FT diesel locomotive with operating headlight
- open quad hopper
- plug door box car
- off-center caboose
- body-mounted E-Z Mate® couplers
- 47" x 38" oval of *E-Z Track*[®] with 12 pieces of curved track, 1 piece of straight track and 1 plug-in terminal rerailer
- UL listed power pack
- illustrated instruction manual



ca

FIFCTRIC

Over 6' x 3' GIANT Figure 8 Layout

Silver Star

an E-Z Track[®] set with E-Z Mate[®] couplers Item No. 00634 Standard Pack: 3

Trailing sparkling dust along the rails, the *Silver Star* streaks over the horizon. With its crimson and silver "War Bonnet" paint scheme, the GP40 Santa Fe locomotive will cut through the night sky with seemingly unstoppable force. As powerful as it is sleek, the *Silver Star* will easily pull its load around the *E-Z Track*[®] figure-eight formation contained in this set. The *Silver Star* also includes:

- EMD GP40 diesel locomotive with crimson and silver "War Bonnet" paint scheme and operating headlight
- single dome tank car
- quad hopper
- reefer
- off-center caboose
- 75" x 39" figure-eight of *E-Z Track*[®] with 21 pieces of curved track, 1 curved plug-in terminal rerailer, and a 30 degree crossing
- 48 railroad and street signs
- 24 telephone poles
- UL listed power pack
- illustrated instruction manual

Assembles in Only Minutes

48 Railroad

& Street Signs

24 Telephone Poles



cal

Superchief

an E-Z Track[®] set with E-Z Mate[®] couplers Item No. 00636 Standard Pack: 3

With the pride and power of a born leader, the mighty *Superchief* thunders along the rails. Featuring an EMD FT diesel locomotive with an operating headlight, and the Santa Fe's distinctive red and silver "war bonnet" paint scheme, the *Superchief* comes complete with:

- EMD FT diesel locomotive
 - with operating headlight
- open quad hopper
- plug door box car
- off-center caboose
- body-mounted *E-Z Mate*[®] couplers
- 36" circle of *E-Z Track*[®] including 11 pieces curved track and 1 piece curved, plug-in terminal rerailer
- UL listed power pack
- illustrated instruction manual



The FT diesel locomotive in this set has a diecast chassis and eight wheel drive.


iii SY



47" x 38"

Oval







The American

an E-Z Track[®] set with E-Z Mate[®] couplers Item No. 00637 Standard Pack: 3

INION PACIFIC

When the *American* rolls into towns across the country, flags are sure to wave. With its 0-6-0 locomotive and Vanderbilt tender, this set recalls the great steam-powered freight trains of yesteryear. The *American* celebrates the ingenuity and pioneering spirit that shaped our nation.

This train set includes:

- 0-6-0 steam locomotive with Vanderbilt tender
- 3 dome tank car
- open quad hopper
- wide vision caboose
- 47" x 38" oval of *E-Z Track*[®] with 12 pieces of curved track, 1 piece of straight track and 1 plug-in terminal rerailer

t,

- 24 railroad and street signs
- 12 telephone poles
- UL listed power pack
- illustrated instruction manual









Santa Fe Flyer an E-Z Track[®] set with E-Z Mate[®] couplers

Item No. 00647 Standard Pack: 3

Hauling freight across the deserts, mountains and cities of the American landscape is the *Santa Fe Flyer*. Powered by a mighty Santa Fe FT diesel locomotive with its distinctive "war bonnet" paint scheme, this sleek and powerful train deftly handles the ever-changing terrain of the Southwest United States. The *Santa Fe Flyer* includes:

- EMD FT diesel locomotive with operating headlight
- open quad hopper
- gondola
- wide vision caboose
- 36" circle of *E-Z Track*[®] including 11 pieces of curved track and 1 curved plug-in terminal rerailer
- UL listed power pack
- illustrated instruction manual


TANTA B

The FT diesel locomotive in

this set has a diecast chassis

and eight wheel drive.

36" Circle



Olde Tyme Village Freight

an E-Z Track[®] set with E-Z Mate[®] couplers Item No. 00648 Standard Pack: 3

Towering mountains, searing deserts and lonely prairies. The *Old Tyme Village Freight* faced all these and more as it tirelessly helped build the American West. The Old Tyme Village Freight comes complete with Bachmann's exclusive *E-Z Track*[®] snap-fit track and roadbed system, plus:

- an American 4-4-0 steam locomotive and tender with operating headlight
- water tank car
- box car
- wood gondola
- flat car

- bobber caboose
- 47" x 38" oval of *E-Z Track*[®] with 12 pieces of curved track, 1 piece of straight track, and 1 plug-in terminal rerailer
- UL Listed power pack
- illustrated instruction manual












Olde Tyme Village Express

an E-Z Track[®] set with E-Z Mate[®] couplers Item No. 00649 Standard Pack: 3

Climb aboard and travel back to the Wild West of the 1800's on the Old Tyme Village Express. The Old Tyme Village Express comes complete with Bachmann's *E-Z Track*[®] snap fit track and roadbed system, plus:

- an American 4-4-0 steam locomotive and tender with operating headlight
- old time combine
- two old time coaches
- 47" x 38" oval of *E-Z Track*® with 12 pieces of curved track,
- 1 piece of straight track, and 1 plug-in terminal rerailer
- UL Listed power pack
- illustrated instruction manual









The Lafayette

an E-Z Track[®] set Item No. 00628

Standard Pack: 3

Facing a shortage of motive power in its infancy, the Baltimore & Ohio Railroad turned to William Norris of Philadelphia for more locomotives to service its 107 miles of line. In 1837, Norris delivered the 4-2-0 Lafayette, the first locomotive in the B & O roster with a leading truck and a horizontal boiler. Affectionately known as a "one-armed Billey," the 4-2-0 was the first standardized production model locomotive. Several more 4-2-0's were soon added to the B & O line, serving the railroad until as late as 1880. This Lafayette set includes:

- Norris 4-2-0 locomotive (B & O "Lafayette") with hand-tooled coal load in tender
- three historical passenger cars (B & O)
- skew wound motor
- hardened carbon brushes
- metal detail parts including handrails and bell
- nickel silver wheels
- 47" x 38" oval of nickel silver *E-Z Track*[®], including 12 pieces curved track,
 1 piece of straight track and 1 plug-in terminal rerailer
- UL listed power pack
- illustrated instruction manual



The John Bull

an E-Z Track® set Item No. 00640

Standard Pack: 3

The John Bull is the world's oldest complete and operational locomotive. Built and designed in England, the John Bull was sent disassembled to America, where it was reconstructed in New Jersey to begin service in 1832. This locomotive was the first to have the innovative, and distinctly American, "cowcatcher" feature. Retired in 1866, the John Bull regularly resurfaced at various exhibitions including the 1876 Centennial and the 1927 "Fair of the Iron Horse." Today the John Bull resides in the Smithsonian Institute in Washington, DC.

Our HO John Bull set includes:

- John Bull locomotive and tender
- three passenger coaches
- skew-wound motor
- hardened carbon brushes
- finely detailed parts
- 47" x 38" oval of nickel silver *E-Z Track*[®], including 12 pieces curved track,
 1 piece of straight track and 1 plug-in terminal rerailer
- UL listed power pack
- illustrated instruction manual



The DeWitt Clinton

an E-Z Track® set Item No. 00641

Standard Pack: 3

Named after the father of the Erie Canal, the DeWitt Clinton made its maiden run on August 9, 1831. As one of the earliest steam operated carriers in America, the DeWitt Clinton is truly unique in railroading history. With its passengers riding in standard stagecoach bodies mounted on railroad wheels, the sight of the DeWitt Clinton was just as startling in 1831 as it would be today! This *DeWitt Clinton* train set includes:

- DeWitt Clinton locomotive and tender (with diecast wood load & water barrels)
- three DeWitt Clinton coaches
- skew-wound motor
- hardened carbon brushes
- nickel silver wheels
- 47" x 38" oval of nickel silver *E-Z Track*[®], including 12 pieces curved track, 1 piece of straight track and
- 1 plug-in terminal rerailer
- UL listed power pack
- illustrated instruction manual





DAYLIGHT GS4 4-8-4 & TENDER with Smoke & Operating Headlight Standard Pack: 6 \$108.00

SOUTHERN PACIFIC #4449 Item No. 11301 SOUTHERN PACIFIC #4446 Item No. 11302




NIAGARA 4-8-4 & TENDER with Smoke & Operating Headlight Standard Pack: 6 \$108.00

NEW YORK CENTRAL #6005 Item No. 11305 NEW YORK CENTRAL #6009 Item No. 11306



GS4 4-8-4 & TENDER "WAR BABY" with Smoke & Operating Headlight Standard Pack: 6 \$108.00

SOUTHERN PACIFIC #4406 Item No. 11322 SOUTHERN PACIFIC #4454 Item No. 11323



CENTRAL PACIFIC "JUPITER" Item No. 51124

UNION PACIFIC #119 Item No. 51101



USRA 0-6-0 & SHORT HAUL TENDER with Smoke Standard Pack: 12 \$53.00



SMOKEY MOUNTAIN Item No. 50440

USRA 0-6-0 & VANDERBILT TENDER with Smoke Standard Pack: 12 \$53.00



UNION PACIFIC (Greyhound) Item No. 50701

USRA 0-6-0 & SLOPE TENDER with Smoke

Standard Pack: 12



SANTA FE Item No. 50620 NEW YORK CENTRAL (not shown) Item No. 50602 NEW

PENNSYLVANIA RAILROAD Item No. 50614



2-6-0 MOGUL with Smoke

Standard Pack: 12

\$70.00

\$53.00



NEW YORK CENTRAL Item No. 56520



ROCK ISLAND (not shown) Item No. 56508 CANADIAN NATIONAL (not shown) Item No. 56513 PENNSYLVANIA RAILROAD (not shown) Item No. 56514



EMD FT A-UNIT with 8-Wheel Drive

Standard Pack: 6

\$28.00



SANTA FE Item No. 11702



Item No. 11703




Item No. 11704



SEABOARD AIRLINE Item No. 11705





Item No. 61204

NORFOLK & SOUTHERN Item No. 61241



EMD GP40

Standard Pack: 6







ALASKA Item No. 63548 UNION PACIFIC (not shown) - NEW Item No. 63501 CONRAIL (not shown) - NEW

Item No. 63506

GE U36-B

Standard Pack: 6




\$28.00



SANTA FE - blue & yellow Item No. 68502

SEABOARD COAST LINE - black & yellow (not shown) Item No. 68523






CABLE CAR (RED) Item No. 60530 Standard Pack: 12 \$30.00



CABLE CAR (GREEN) Item No. 60531 Standard Pack: 12 \$30.00







2

Item No. 61040 Standard Pack: 12 \$25.00

CHRISTMAS BRILL TROLLEY

MAIN STREET BRILL TROLLEY Item No. 61047 Standard Pack: 12 \$25.00





YELLOW BRILL TROLLEY #36 Item No. 61048 Standard Pack: 12 \$25.00

STREAMLINE TROLLEY (PTC) Item No. 62945 Standard Pack: 12 \$28.00



"GANDY DANCER" OPERATING HAND CAR (assorted colors) Item No. 46202 Standard Pack: 12 \$25.00

22



READING "BEE LINE" Item No. 17010

GREEN BAY & WESTERN Item No. 17036

WESTERN



40' BOX CARS

\$10.00 each



LANCASTER & CHESTER Item No. 17033




BANGOR & AROOSTOCK Item No. 17038



ALTON & SOUTHERN Item No. 17034



DRG & W (COOKIE BOX) Item No. 17039





40' QUAD HOPPERS

SOUTHERN 352450 II

SOUTHERN Item No. 17604



DELAWARE & HUDSON Item No. 17626

\$10.00 each



CANADIAN NATIONAL Item No. 17613



MORRISON-KNUDSON Item No. 17635



CSX Item No. 17618



NORFOLK & WESTERN Item No. 17642



NAPIERVILLE JUNCTION Item No. 17643

36' WIDE VISION CABOOSE



UNION PACIFIC Item No. 17701



GREAT NORTHERN Item No. 17711





SANTA FE Item No. 17702



CSX Item No. 17718



MINNEAPOLIS & ST. LOUIS

Item No. 17646

BURLINGTON NORTHERN ltem No. 17703



ERIE LACKAWANNA Item No. 17728



CHESSIE Item No. 17709



NORFOLK & WESTERN Item No. 17742



Item No. 17834

40' SINGLE DOME TANK CARS



EXXON Item No. 17838

\$10.00 each



Item No. 17836



PHILLIPS 66 Item No. 17840



QUAKER STATE Item No. 17837


1	
	The Silver Series® rolling
İ	stock on these pages feature:
	 blackened metal wheels
	 body mounted couplers
	• non-magnetic axles
	(all cars Standard Pack: 12)





50' STEEL REEFER

\$10.00 each



HI-CUBE BOX CARS

\$10.00 each





52' CENTER DEPRESSED FLAT CARS



1906-1935 Version Item No. 18332 **1935-1960 Version** Item No. 18849





BOBBER CABOOSE



B & O Item No. 18412



ELY-THOMAS LUMBER CO. Item No. 18440



BOSTON & MAINE Item No. 18448

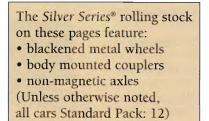
\$10.00 each



PENNSYLVANIA Item No. 18414



WEYERHAEUSER TIMBER Item No. 18444





GREENBRIER & ELK RIVER Item No. 18436



CASS SCENIC R.R. Item No. 18445



PAINTED UNLETTERED Item No. 18449

PASSENGER CARS with LIGHTED INTERIORS - All new tooling Standard Pack: 6 \$25.00 each



85' FULL-DOME PASSENGER CAR SANTA FE Item No. 13002





85' FULL-DOME PASSENGER CAR AMTRAK (not shown) Item No. 13005 AMTRAK PHASE II Item No. 13032



85' FULL-DOME PASSENGER CAR McKINLEY EXPLORER Item No. 13037



AMFLEET COACH AMTRAK Item No. 13105



CANADIAN GRAIN HOPPER

Standard Pack: 12 \$12.00



CANADIAN PACIFIC (not shown) Item No. 19129 GOV'T. OF CANADA (not shown) Item No. 19134 HERITAGE FUND (not shown) Item No. 19139

EVANS ALL DOOR BOX CAR

SANTA FE (not shown) Item No. 18102 SOUTHERN (not shown) Item No. 18104

SOUTHERN PACIFIC (not shown) Item No. 18107 **CANADIAN FOREST PRODUCTS (not shown)** Item No. 18137 BENNETT PRINCE TON IDAT

\$12.00

BENNETT LUMBER Item No. 18133

THREE BAY 100 TON HOPPER

Standard Pack: 12

Standard Pack: 12

\$12.00



UNION PACIFIC Item No. 18701



NORTHERN PACIFIC Item No. 18735



CHESAPEAKE & OHIO Item No. 18722



CLINCHFIELD Item No. 18732



NORFOLK & SOUTHERN Item No. 18741

Note: products may vary from photographs as shown.



250-TON STEAM CRANE & BOOM TENDER Crane swivels 360°. Removable knob included for adjusting boom position. Standard Pack: 12



51' FLOODLIGHT CAR with track-powered light Standard Pack: 12



SANTA FE Item No. 16102

\$30.00



READING Item No. 16110

\$30.00



PENNSYLVANIA RR Item No. 16114

\$30.00



MAINTENANCE OF WAY Item No. 16138 \$30.00



PAINTED UNLETTERED Item No. 16149 \$30.00



SANTA FE Item No. 16202

\$20.00



READING Item No. 16210

\$20.00



PENNSYLVANIA RR Item No. 16214 \$20.00



MAINTENANCE OF WAY Item No. 16238 \$20.00



PAINTED UNLETTERED Item No. 16249 \$20.00





18" RADIUS CURVED TRACK (4/card) Item No. 44501 4 pieces of track make up one third (120°) of an 18" radius circle.



18" RADIUS TERMINAL RERAILER with WIRE (1/card) Item No. 44502



22" RADIUS CURVED TRACK (4/card) Item No. 44503 4 pieces of track make up one quarter (90°) of a 22" radius circle.



33'/₄" RADIUS 18 DEGREE CURVED (5/card) Item No. 44504 5 pieces of track make up one quarter (90°) of a 33'/₄" radius circle.



35¹/₂" **RADIUS 18 DEGREE CURVED (5/card)** Item No. 44507 5 pieces of track make up one quarter (90°) of a 35¹/₂" radius circle.



33¹/₄" **RADIUS 6 DEGREE CURVED (4/card)** Item No. 44508



33¹/4" **RADIUS 12 DEGREE CURVED (4/card)** Item No. 44509



9" STRAIGHT TERMINAL RERAILER with WIRE (1/card) Item No. 44510



9" STRAIGHT TRACK (4/card) Item No. 44511



3" STRAIGHT TRACK (4/card) Item No. 44512





2¹/4" STRAIGHT TRACK (4/card) Item No. 44513



۵

4¹/₂" **STRAIGHT TRACK** (4/card) Item No. 44514



9" STRAIGHT RERAILER (2/card) Item No. 44528



18" RADIUS CURVED RERAILER (2/card) Item No. 44529



¹/3 **18" RADIUS** CURVED (4/card) Item No. 44530



¹/₂ **18" RADIUS** CURVED (4/card) Item No. 44531





¹/2 **22" RADIUS CURVED** (4/card) Item No. 44532



30 DEGREE CROSSING (1/card) Item No. 44540 This 30° Crossing is the centerpiece of a basic "Figure 8" track configuration. To make a Figure 8 you also need: 21 pieces of 18" Radius Curved Track and 1 piece 18" Radius Curved Rerailer.



90 DEGREE CROSSING (1/box) Item No. 44541 This 90° Crossing has many useful applications in railroad design. However, if your goal is to make a "Figure 8" layout, you should start with a 30° Crossing.



60 DEGREE CROSSING (1/card) Item No. 44542





REMOTE SWITCH -LEFT (1/card) Item No. 44561



SWITCH -RIGHT (1/card) Item No. 44562



#5 LEFT HAND SWITCH (1/card) Item No. 44565



#5 RIGHT HAND SWITCH (1/card) Item No. 44566



#5 WYE SWITCH (1/card) Item No. 44569



#6 REMOTE CROSSOVER SWITCH -LEFT (1/box) Item No. 44575



#6 REMOTE CROSSOVER SWITCH -RIGHT (1/box) Item No. 44576



HAYES BUMPERS (2/card) Item No. 44591



Plug-In 10' RED TERMINAL (Power) EXTENSION WIRE (1/card) Item No. 44498



Plug-In 10' GREEN SWITCH EXTENSION WIRE (1/card) Item No. 44598



See Previous Pages for Product Photographs (shown in nickel silver/gray roadbed only for illustration purposes)

	Y ROADBED E-Z TRACK® BY THE CARD unless otherwise noted	, Standard Pack: 12
Item No. 44501	18" RADIUS CURVED TRACK (4/card)	\$9.00
Item No. 44502	18" RADIUS TERMINAL RERAILER with WIRE (1/card)	\$7.00
Item No. 44503 Item No. 44504	22" RADIUS CURVED TRACK (4/card) 33'/4" RADIUS 18 DEGREE CURVED (5/card)	\$12.00
Item No. 44507	35 ¹ / ₂ RADIUS 18 DEGREE CURVED (5/card)	\$15.00 \$15.00
Item No. 44508	33 ¹ / ₄ " RADIUS 6 DEGREE CURVED (4/card)	\$13.00 \$9.00
Item No. 44509	33 ¹ / ₄ " RADIUS 12 DEGREE CURVED (4/card)	\$11.00
Item No. 44510	9" STRAIGHT TERMINAL RERAILER with WIRE (1/card)	\$7.00
Item No. 44511	9" STRAIGHT TRACK (4/card)	\$9.00
Item No. 44512	3" STRAIGHT TRACK (4/card)	\$6.00
Item No. 44513	2 ¹ / ₄ " STRAIGHT TRACK (4/card)	\$6.00
Item No. 44514	4 ¹ / ₂ " STRAIGHT TRACK (4/card)	\$7.00
Item No. 44528	9" STRAIGHT RERAILER (2/card)	\$6.00 \$6.00
Item No. 44529 Item No. 44530	18" RADIUS CURVED RERAILER (2/card) ½ 18" RADIUS CURVED (4/card)	\$6.00 \$6.00
Item No. 44531	1/2 18" RADIUS CURVED (4/card)	\$6.00
Item No. 44532	1/2 22" RADIUS CURVED (4/card)	\$10.00
Item No. 44540	30 DEGREE CROSSING (1/card)	\$7.00
ltem No. 44541	90 DEGREE CROSSING (1/box) Standard Pack: 6	\$12.00
ltem No. 44542	60 DEGREE CROSSING (1/card) Standard Pack: 6	\$10.00
ltem No. 44561	REMOTE SWITCH - LEFT (1/card)	\$16.00
Item No. 44562	REMOTE SWITCH - RIGHT (1/card)	\$16.00
Item No. 44565 Item No. 44566	#5 LEFT HAND SWITCH (1/card) #5 DICHT HAND SWITCH (1/card)	\$25.00
Item No. 44566 Item No. 44569	#5 RIGHT HAND SWITCH (1/card) #5 WYE SWITCH (1/card)	\$25.00 \$25.00
Item No. 44575	#6 REMOTE CROSSOVER SWITCH - LEFT (1/box)	\$25.00 \$45.00
Item No. 44576	#6 REMOTE CROSSOVER SWITCH - RIGHT (1/box)	\$45.00
Item No. 44591	HAYES BUMPERS (2/card)	\$8.50
Item No. 44594	NICKEL SILVER E-Z TRACK® LAYOUT EXPANDER SET Standard Pack: 6	\$60.00
BULK NICKEL SILVE	R/GRAY ROADBED E-Z TRACK [®] (BY THE CARTON)	Standard Pack: 1
ltem No. 44580	18" RADIUS CURVED TRACK - BULK (50 pieces per carton)	\$88.00
ltem No. 44581	9" STRAIGHT TRACK - BULK (50 pieces per carton)	\$88.00
ltem No. 44583	22" RADIUS CURVED TRACK - BÛLK (50 pieces per carton)	\$125.00
STEEL ALLOY/BLACK	ROADBED E-Z TRACK® BY THE CARD unless otherwise noted	Standard Pack: 12
Item No. 44401	18" RADIUS CURVED TRACK (4/card)	\$7.00
Item No. 44402	18" RADIUS TERMINAL RERAILER with WIRE (1/card)	\$6.00
ltem No. 44403	22" RADIUS CURVED TRACK (4/card)	\$8.00
Item No. 44410	9" STRAIGHT TERMINAL RERAILER with WIRE (1/card)	\$6.00
Item No. 44411	9" STRAIGHT TRACK (4/card)	\$7.00
Item No. 44412	3" STRAIGHT TRACK (4/card)	\$5.00
Item No. 44428 Item No. 44429	9" STRAIGHT RERAILER (2/card)	\$4.00
Item No. 44440	18" RADIUS CURVED RERAILER (2/card) 30 DEGREE CROSSING (1/card)	\$4.00 \$5.00
Item No. 44441	90 DEGREE CROSSING (1/box) Standard Pack: 6	\$9.00
Item No. 44461	REMOTE SWITCH - LEFT (1/card)	\$12.00
Item No. 44462	REMOTE SWITCH - RIGHT (1/card)	\$12.00
ltem No. 44491	HAYES BUMPERS (2/card)	\$8.50
Item No. 44494	STEEL ALLOY E-Z TRACK® LAYOUT EXPANDER SET Standard Pack: 6	\$42.00
BULK STEEL ALLOYA		
DUER DIELE ALLUIA	RIACK ROADBED F-7 TRACK® (BY THE CARTON)	Standard Pack 1
Item No. 44480	BLACK ROADBED E-Z TRACK® (BY THE CARTON) 18" RADIUS CURVED TRACK - BULK (50 pieces per carton)	Standard Pack: 1 \$60.00
Item No. 44480 Item No. 44481	18" RADIUS CURVED TRACK - BULK (50 pieces per carton)	\$60.00
Item No. 44481 Item No. 44483	18" RADIUS CURVED TRACK - BULK (50 pieces per carton) 9" STRAIGHT TRACK - BULK (50 pieces per carton) 22" RADIUS CURVED TRACK - BULK (50 pieces per carton)	\$60.00 \$60.00 \$85.00
Item No. 44481 Item No. 44483 ADDITIONAL E-Z TRA	18" RADIUS CURVED TRACK - BULK (50 pieces per carton) 9" STRAIGHT TRACK - BULK (50 pieces per carton) 22" RADIUS CURVED TRACK - BULK (50 pieces per carton) 	\$60.00 \$60.00 \$85.00 Standard Pack: 12
Item No. 44481 Item No. 44483	18" RADIUS CURVED TRACK - BULK (50 pieces per carton) 9" STRAIGHT TRACK - BULK (50 pieces per carton) 22" RADIUS CURVED TRACK - BULK (50 pieces per carton) ACK® ACCESSORY ITEMS 14 PIECE E-Z TRACK® PIER SET	\$60.00 \$60.00 \$85.00 Standard Pack: 12 \$14.00
Item No. 44481 Item No. 44483 ADDITIONAL E-Z TRA Item No. 44471 Item No. 44498 Item No. 44598	18" RADIUS CURVED TRACK - BULK (50 pieces per carton) 9" STRAIGHT TRACK - BULK (50 pieces per carton) 22" RADIUS CURVED TRACK - BULK (50 pieces per carton) 	\$60.00 \$60.00 \$85.00 Standard Pack: 12 \$14.00 \$5.00
Item No. 44481 Item No. 44483 ADDITIONAL E-Z TRA Item No. 44471 Item No. 44498	18" RADIUS CURVED TRACK - BULK (50 pieces per carton) 9" STRAIGHT TRACK - BULK (50 pieces per carton) 22" RADIUS CURVED TRACK - BULK (50 pieces per carton) ACK® ACCESSORY ITEMS 14 PIECE E-Z TRACK® PIER SET 10" RED TERMINAL (Power) EXTENSION WIRE (1/card)	\$60.00 \$60.00 \$85.00 Standard Pack: 12 \$14.00



Bachmann's exclusive E-Z Track® System makes set-up quick, easy and fun!



14 PIECE E-Z TRACK® PIER SET Item No. 44471 Standard Pack: 12 \$14.00



E-Z TRACK® CROSSING GATE Item No. 44579 Standard Pack: 6 \$25.00


STEEL ALLOY E-Z TRACK® LAYOUT **EXPANDER SET** Item No. 44494 Standard Pack: 6 \$42.00





NICKEL SILVER **E-Z TRACK®** LAYOUT **EXPANDER SET** Item No. 44594 Standard Pack: 6 \$60.00

E-Z TRACK® PLANNING AND LAYOUT BOOK Item No. 99977 Standard Pack: 12 \$18.00





E-Z TRACK® FLOOR DISPLAY RACK **Heavy-Duty** Metal Spinner Rack (with 24 product positions) Item No. 39999 Standard Pack: 1 \$120.00



MINIATURE FIGUR



WAITING PASSENGERS Standard Pack: 24

Item No. 42330 \$6.00



SITTING FIGURES Standard Pack: 24

Item No. 42331 \$6.00

FS



STANDING FIGURES Standard Pack: 24

Item No. 42332 \$6.00



TRAIN CREW Standard Pack: 24 Item No. 42333 \$6.00



WORK CREW Standard Pack: 24

Item No. 42334 \$6.00



OLD WEST FIGURES Standard Pack: 24

Item No. 42335 \$6.00



PEOPLE AT LEISURE Standard Pack: 24

Item No. 42339 \$6.00



TRAIN WORK CREW Standard Pack: 24

Item No. 42341 \$6.00



SITTING PASSENGERS Standard Pack: 24

Item No. 42342 \$6.00



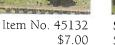


CAPE COD HOUSE Standard Pack: 12





SWITCH TOWER Standard Pack: 12





SCHOOL HOUSE Standard Pack: 12

Item No. 45133 \$7.00



SIGNAL BRIDGE Standard Pack: 12



\$7.00

Item No. 45134



SUPERMARKET Standard Pack: 12



5 & 10 STORE Standard Pack: 12 Item No. 45142 \$7.00



HARDWARE STORE Item No. 45143 Standard Pack: 12 \$7.00




POST OFFICE Standard Pack: 12



Item No. 45144 \$7.00

Item No. 45141

\$7.00



POLICE STATION Standard Pack: 12

Item No. 45145 \$7.00



BARN Standard Pack: 12



Item No. 45151 \$8.00



FARM BUILDINGS with ANIMALS Item No. 45152 Standard Pack: 12 \$8.00



WATER TANK Standard Pack: 12

Item No. 45153 \$8.00





RANCH HOUSE Standard Pack: 12



Item No. 45154

SUBURBAN STATION Item No. 45173 Standard Pack: 12 \$9.00



CATHEDRAL Standard Pack: 12





MOTEL with POOL Standard Pack: 12

Item No. 45214 \$12.00



CONTEMPORARY HOUSE Item No. 45432 Standard Pack: 12 \$14.00



Item No. 45171 **FREIGHT STATION** Standard Pack: 12



GAS STATION Standard Pack: 12



\$9.00



PLATFORM STATION Item No. 45194 Standard Pack: 12 \$10.00



C ®

PEDESTRIAN BRIDGE Item No. 45172 Standard Pack: 12 \$9.00




HOUSE UNDER CONSTRUCTION Item No. 45191 Standard Pack: 12 \$10.00



SPLIT LEVEL HOUSE Item No. 45213 Standard Pack: 12 \$12.00

PAG.



COALING STATION Item No. 45211 Standard Pack: 12 \$12.00



DRIVE-IN BURGER STAND Item No. 45434 Standard Pack: 12 \$14.00





DIESEL HORN in STORAGE TANK Item No. 46208 Std. Pack: 12 \$24.00



LIGHTED FREIGHT STATION Item No. 46216 Std. Pack: 12 \$18.00



BUILDING with STEAM WHISTLE Item No. 46209 Std. Pack: 12 \$24.00

You can add diesel horn and steam whistle sound, lights and water features to your railroad with the accessories found in this section.



OIL STORAGE TANK with LIGHT Item No. 46212 Std. Pack: 12 \$15.00



LIGHTED PASSENGER STATION Item No. 46217 Std. Pack: 12 \$18.00



MINI WATER PUMP Item No. 42219 Standard Pack: 24






LIGHTING KIT Standard Pack: 24

Item No. 42240 \$6.00



LIGHTED TRAFFIC LIGHTS Item No. 42433 Standard Pack: 12 \$2.00



PICKET FENCE (24 pcs.) Item No. 42100 Standard Pack: 24 \$5.00



BLOCK SIGNALS (4 pcs.) Item No. 42101 Standard Pack: 24 \$5.00



TELEPHONE POLES Item No. 42102 Standard Pack: 24 \$5.00





PICNIC SET Standard Pack: 24

Item No. 42213 \$5.50



PLAYGROUND EQUIPMENT Item No. 42214 Standard Pack: 24 \$5.50



SWIMMING POOL & ACCESSORIES Item No. 42215 Standard Pack: 24 \$5.50



CENTER SQUARE MONUMENT Item No. 42218 Standard Pack: 24 \$5.50















CROSSING SIGNALS & GATES Item No. 42200 Standard Pack: 24 \$5.50

ANIMAL SET Item No. 42201 Standard Pack: 24 \$5.50

RAILROAD & STREET SIGNS Item No. 42204 Standard Pack: 24 \$5.50

AUTOMOBILE SET Item No. 42206 Standard Pack: 24 \$5.50

SIGNS & TRAFFIC LIGHTS Item No. 42207 Standard Pack: 24 \$5.50

ROAD CROSSING Item No. 42208 Standard Pack: 24 \$5.50

PARK ASSORTMENT Item No. 42209 Standard Pack: 24 \$5.50





Magnetically Operated Knuckle Couplers

E-Z Mate[®] couplers make use of precision molding techniques and space-age material to allow the molding of springs as an integral part of the knuckle coupler. With E-Z Mate, gone forever are the problems and expense associated with separate coil springs.

With integrally-molded springs, the installation of *E-Z Mate*[®] couplers is a dream come true. It's simply a matter of removing the coupler pocket cover, dropping in an E-Z Mate[®] coupler, and replacing the cover. Operation is simple as well. E-Z Mate[®] couplers operate with a standard metal "glad hand" and under-track magnet, and they are completely compatible with all magnetically operated knuckle couplers currently on the market. (Our under-track magnet comes with a trackside brakeman figure to indicate the magnet's position.) Coupling, uncoupling and other yard operations are all performed with familiar ease.

> Three lengths each of center shank, over shank, and under shank *E-Z Mate*[®] couplers are available as follows:



E-Z MATE [®] Magnetic Knuckle Couplers		Standard Pack: 12	\$10.00
Item No. 78001	Over Shank - Long		
ltem No. 78002	Over Shank - Medium		
Item No. 78003	Over Shank - Short		
Item No. 78004	Center Shank - Long		
Item No. 78005	Center Shank - Medium		
ltem No. 78006	Center Shank - Short		
Item No. 78007	Under Shank - Long	9	
Item No. 78008	Under Shank - Medium	¢	
ltem No. 78009	Under Shank - Short		
ltem No. 78105	Economy Pack	Standard Pack: 12	\$18.00
	(25 Pairs, Center Shank	- Medium)	



E-Z MATE [®] MAR	K II Magnetic Knuckle Couplers	Standard Pack: 12	\$15.00
	with Metal Coil Springs		
ltem No. 78021	Over Shank - Long NEW	AN LUNC OF	
ltem No. 78022	Over Shank - Medium NEW		
Item No. 78023	Over Shank - Short NEW	The second se	40
Item No. 78024	Center Shank - Long	1	Renew Control of Contr
Item No. 78025	Center Shank - Medium	POE	T
Item No. 78026	Center Shank - Short		C
Item No. 78027	Under Shank - Long NEW		
ltem No. 78028	Under Shank - Medium NEW	NAME OF A DEC	
ltem No. 78029	Under Shank - Short NEW	Real III	
Item No. 78125	Economy Pack	Standard Pack: 12	\$24.00
	(25 Pairs, Center Shank - Medi	um)	

NEM COUPLER (E-Z MATE® MARK II)

Standard Pack: 12 \$15.00 This NEM Mark II coupler fits into standard European coupler S Part pockets for simple conversion to E-Z Mate[®] operation. Item No. 78035 Center Shank - Medium





E-Z Lube[®] Assortment (12 each with Display Rack) Item No. 99985 Standard Pack: 1 \$480.00



Lubricants for Model Railroading Professionals

For the best care and maintenance of motive power, rolling stock and track, Bachmann has a full line of premium-grade lubricants. Four *E-Z Lube*[®] products are offered:

- light gear oil
- heavy gear oil
- heavy duty grease and
- · conductive contact lubricant

Each of the lubricants has a specific purpose. The light gear oil is for use on all gears, bushings, shafts and bolsters. It is nonshedding and will not "sling off." The heavy gear oil lubricates for extended periods of time and is formulated for use on motor bushings, bearings, valve gear, side rods and draft gear boxes. For applications requiring heavier viscosity material such as Large Scale trains, it's best to use the heavy duty grease. And for superior electric motor maintenance and track cleaning, your choice is the conductive contact lubricant.

With proper maintenance, you can extend the life and enjoyment of your railroad equipment for many, many years. We urge you to establish a sensible maintenance schedule and to use our E-Z Lube* products for professional care.

Conductive Contact Lube Grease Heavy Gear Oil Light Gear Oil Standard Pack: 12 \$10.00 Item No. 99986 Item No. 99987 Item No. 99988 Item No. 99989

Smoke Fluid (2.25 oz.) Standard Pack: 24 \$4.00

Item No. 99993



MAGNET with BRAKEMAN (1/Card) Item No. 78999 Standard Pack: 24 \$2.00



McKinley Explo

McKinley Explorer

500

an E-Z Track[®] set Item No. 24010 Standard Pack: 6

Treating passengers to breathtaking views of the Alaskan wilderness in special vista-dome cars is the *McKinley Explorer*. Operating today from Anchorage to Fairbanks, and running through Denali National Park, this train's lucky riders might thrill to the sight of bear, moose, sheep and bald eagles. Our N scale *McKinley Explorer* set comes complete with:

- powered EMD F9 diesel locomotive
- unpowered EMD F9 unit
- three full-dome passenger cars (the *Kenai*, *Knik* and *Deshka*, all named after Alaskan rivers)
- 34" x 24" oval of *E-Z Track*[®] including 11 pieces curved track, 4 pieces straight track and 1 curved plug-in terminal rerailer
- UL listed power pack
- illustrated instruction manual





The Yuletide Special

an E-Z Track[®] *set* Item No. 24011

0 IIIII

Standard Pack: 6

Children will gather along the railroad tracks to witness Santa's arrival on the *Yuletide Special*. Powered by a classic 0-6-0 steam locomotive, this train is a proud addition to our North Pole & Southern railroad. Each of the train's cars is adorned with holiday greetings for you and yours. The *Yuletide Special* comes complete with:

- 0-6-0 steam locomotive and tender
- box car
- gondola
- old time combine
- 34" x 24" oval of nickel silver *E-Z Track*[®] including 11 pieces of curved track, 4 pieces straight track, and 1 curved plug-in terminal rerailer
- UL listed power pack
- illustrated instruction manual



Highballer

an E-Z Track[®] set Item No. 24003 Standard Pack: 6

The term "highball" originally referred to a railroad track signal indicating it was safe to proceed (literally a ball hung over the tracks). In time, the expression "highballer" evolved to describe a train engineer who ran his locomotives at reckless speeds. We urge you to go easy on the throttle when you operate this *Highballer* train set! The *Highballer* comes complete with Bachmann's exclusive *E-Z Track*[®] snap-fit track and roadbed system, plus:

- an EMD F9 diesel locomotive with operating headlight
- plug door box car (or reefer)
- gondola

- off-center caboose
- 24" circle of nickel silver
- *E-Z Track*[®] including 11 pieces

curved track and 1 curved plug-in terminal rerailer

- UL listed power pack
- illustrated instruction manual



Prairie Flyer an E-Z Track[®] set

Item No. 24004 Standard Pack: 6

The *Prairie Flyer* steams back in time, taking us through the Great Plains to America's Old West. Pull the brake — a buffalo stampede is crossing the tracks! The *Prairie Flyer* comes complete with Bachmann's exclusive *E-Z Track*[®] snap-fit track and roadbed system, plus:

- an American 4-4-0 steam locomotive and tender
- old time combineold time coach
- 34" x 24" oval of nickel silver *E-Z Track*[®] including 11 pieces
 - curved track,

4 pieces straight track and 1 curved plug-in terminal rerailer

- UL listed power pack
- illustrated instruction manual

Iron Duke

an E-Z Track[®] set

Item No. 24005 Standard Pack: 6

Forged and cast from the elements of the earth, the size and strength of a steam locomotive are truly awesome. Capturing the elusive feeling of raw power, the *Iron Duke* train set comes complete with Bachmann's exclusive E-Z Track[®] snap-fit track and roadbed system, plus:

- an 0-6-0 steam locomotive with slope back tender
- single dome tank car
- box car
- covered hopper

- off-center caboose
- 34" x 24" oval of nickel silver
 - *E-Z Track*[®] including 11 pieces curved track, 4 pieces straight

track and 1 curved plug-in terminal rerailer

- 12 telephone poles
- 24 railroad and street signs
- UL listed power pack
- illustrated instruction manual



The Frontiersman

an E-Z Track[®] set

Item No. 24006 Standard Pack: 6

The early railroads were instrumental in opening vast tracts of American land for settlement and development. Moving people, natural resources and supplies, steam trains could rightfully be called "Frontiersmen." Our *Frontiersman* train set comes complete with Bachmann's exclusive *E-Z Track*[®] snap-fit track and roadbed system, plus:

- an American 4-4-0 steam locomotive and tender
- old time water tank car
- old time box car
- old time gondola
- old time flat car

- old time bobber caboose
- 34" x 24" oval of nickel silver *E-Z Track*® including 11 pieces curved track, 4 pieces straight track and 1 curved plug-in terminal rerailer



• UL listed power pack

• illustrated instruction manual







The Centennial

an E-Z Track[®] set Item No. 24007 Standard Pack: 6

Sleekly styled after Amtrak's Amfleet passenger trains, *The Centennial* comes complete with Bachmann's exclusive *E-Z Track*[®] snap-fit track and roadbed system, plus:

E



Explorer

an E-Z Track[®] set Item No. 24008 Standard Pack: 6

As a freight train makes its way over the rails, it's a modern explorer of an ever-changing landscape. Each day brings new adventures and new excitement! This *Explorer* train set comes complete with Bachmann's exclusive *E-Z Track*[®] snap-fit track and roadbed system, plus:



Empire Builder

an E-Z Track[®] set Item No. 24009 Standard Pack: 6

American railroads helped build great fortunes and the wealth of the Nation. Doing its part, our *Empire Builder* train set comes complete with Bachmann's exclusive *E-Z Track*[®] snap-fit track and roadbed system, plus:



- 34" x 24" oval of nickel silver
 - E-Z Track[®] including 11 pieces curved
- UL listed power pack
- illustrated instruction manual



- a powered EMD F9 diesel locomotive with operating headlight and full Lustra Chrome finish
- unpowered "A" unit F9 diesel locomotive with full Lustra Chrome finish
- single dome tank car

Lustra Chrome finish

refrigerator car

- covered hopper
- plug door box car
- flat car with containers
- off-center caboose
- 34" x 24" oval of nickel silver
- E-Z Track[®] including 11 pieces curved

track, 4 pieces straight track and 1 curved plug-in terminal rerailer

- 12 telephone poles
- 24 railroad and street signs
- UL listed power pack
- illustrated instruction manual



- a Northern 4-8-4 steam locomotive and tender with operating headlight
- wood reefer
- single dome tank car
- center flow hopper
- plug door box car
- wood stock car

- wood braced gondola
- open quad offset hopper
- off-center caboose
- 44" x 24" oval of nickel silver *E-Z Track*[®] including 11 pieces curved track, 8 pieces straight track and l curved plug-in terminal rerailer
- 12 telephone poles
- 24 railroad and street signs
- UL listed power pack
- illustrated instruction manual





CENTRAL PACIFIC "JUPITER" Item No. 51174

UNION PACIFIC #119 Item No. 51151



B & O Item No. 11751



CB & Q Item No. 11752



PRR Item No. 11753



USRA 0-6-0 SWITCHER & TENDER (SANTA FE) Item No. 50552 Standard Pack: 12 \$40.00



PRAIRIE 2-6-2 & TENDER (UNION PACIFIC) Item No. 51551 Standard Pack: 12 \$55.00



USRA 0-6-0 SWITCHER & TENDER (PRR) Item No. 50564 Standard Pack: 12 \$40.00



PRAIRIE 2-6-2 & TENDER (NYC) Item No. 51570 Standard Pack: 12 \$55.00



DOCKSIDE 0-4-0 SWITCHER (SANTA FE) Item No. 52652 Standard Pack: 12 \$35.00



DOCKSIDE 0-4-0 SWITCHER (**B & O**) Item No. 52662 Standard Pack: 12 \$35.00



MIKADO 2-8-2 & VANDY TENDER with operating headlight (UNION PACIFIC) Item No. 54551 Standard Pack: 12 \$75.00



MIKADO 2-8-2 & VANDY TENDER with operating headlight (B & O) ltem No. 54562 Standard Pack: 12 \$75.00



0-4-0 SHIFTER & TENDER (SANTA FE) Item No. 54752 Standard Pack: 12 \$40.00



0-4-0 SHIFTER & TENDER (PRR) Item No. 54764 Standard Pack: 12 \$40.00





NORTHERN 4-8-4 & 52' TENDER with operating headlight (SANTA FE) Item No. 58052 Standard Pack: 6 \$85.00



NORTHERN 4-8-4 & 52' TENDER with operating headlight (BURLINGTON) Item No. 58066 Standard Pack: 6 \$85.00



NORTHERN 4-8-4 & VANDERBILT TENDER with operating headlight (GREAT NORTHERN) Item No. 58161 Standard Pack: 6 \$85.00



CLASS J 4-8-4 STEAM LOCOMOTIVE & TENDER with operating headlight

NORFOLK & WESTERN #611 Item No. 65769

NORFOLK & WESTERN #608 Item No. 65869

Standard Pack: 12 \$85.00



BRILL TROLLEYMAIN STREETItem No. 61090Standard Pack: 12\$28.00



STREAMLINE TROLLEY #7407 Item No. 62989 Standard Pack: 12 \$30.00



BRILL TROLLEY . YELLOW #36 Item No. 61098 Standard Pack: 12 \$28.00



STREAMLINE TROLLEYPTCItem No. 62995Standard Pack:12\$30.00





GP 50

SANTA FE



GP 50 NORFOLK & SOUTHERN Item No. 61291 Standard Pack: 12 \$28.00





GP 40 ALASKA Item No. 63598

GP 40 SANTA FE - yellow & blue (not shown) Item No. 63552

U36-B SANTA FE Item No. 64052 GP 40 WESTERN MARYLAND - red, white & black (not shown) Item No. 63587

Standard Pack: 12 \$28.00



U36-B DELAWARE & HUDSON - blue and grey (not shown) Item No. 64076

Standard Pack: 12 \$28.00





40' BOX CARS



READING "BEE LINE" Item No. 70060



GREEN BAY & WESTERN Item No. 70086

Standard Pack: 12



LANCASTER & CHESTER Item No. 70083



BANGOR & AROOSTOCK Item No. 70088

\$10.00 each



ALTON & SOUTHERN Item No. 70084



D R G & W (COOKIE BOX) Item No. 70089



40' GONDOLAS





NEW N SCALE PACKAGING Note: most of our N scale rolling stock is now shipping in clear plastic boxes for display and storage convenience.



ENJAY PLASTICS

56' CENTER FLOW HOPPERS

Standard Pack: 12

\$10.00 each



LEHIGH VALLEY Item No. 70577



CORNING Item No. 70595

40' QUAD HOPPERS



ROCK ISLAND Item No. 70558

SHELL Item No. 70584

Plastics

SOUTHERN Item No. 73354



DELAWARE & HUDSON Item No. 73376

Standard Pack: 12



CANADIAN NATIONAL Item No. 70563

600

ENJAY Item No. 70594

CANADIAN NATIONAL Item No. 73363



NORFOLK & WESTERN Item No. 73392 \$10.00 each



CSX Item No. 73368



MINNEAPOLIS & ST. LOUIS Item No. 73396

36' WIDE VISION CABOOSE



UNION PACIFIC Item No. 70751



GREAT NORTHERN Item No. 70761

Standard Pack: 12



SANTA FE Item No. 70752



CSX Item No. 70768



BURLINGTON NORTHERN Item No. 70753



ERIE LACKAWANNA Item No. 70778

\$10.00 each



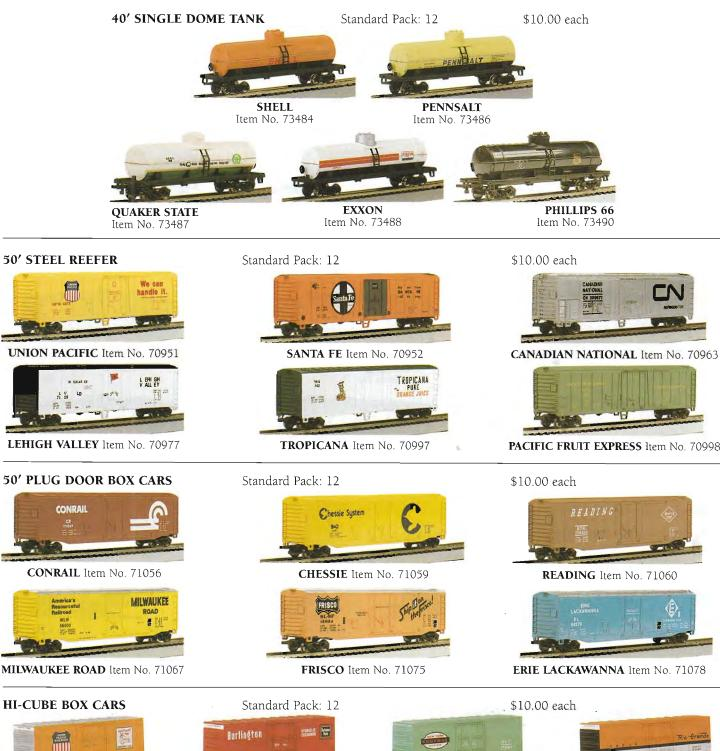
CHESSIE Item No. 70759



NORFOLK & WESTERN Item No. 70792

HO scale versions of our N scale Silver Series® rolling stock are shown on these pages for illustration purposes.





UNION PACIFIC Item No. 71251



CB & Q Item No. 71266







PACIFIC FRUIT EXPRESS Item No. 70998





ERIE LACKAWANNA ltem No. 71078



DRG&W Item No. 71289



52' CENTER DEPRESSED FLAT CARS

Standard Pack: 12



with MISSILE Item No. 71391 \$16.00

with TRANSFORMER Item No. 71398 \$13.00

Standard Pack: 12

Standard Pack: 12

Standard Pack: 12

\$12.00

\$10.00 each

40' STOCK CARS



UNION PACIFIC Item No. 71551

PS2 COVERED HOPPERS

SANTA FE

Item No. 71552



Item No. 71561

\$10.00 each



GREAT NORTHERN Item No. 73861





KOPPER'S PLASTIC Item No. 73893



CHICAGO & NORTHWESTERN

Item No. 71591

WABASH Item No. 73897

PASSENGER CARS

Aminak stard of

BUDD AMFLEET COACH Item No. 72255 \$14.00



85' FULL-DOME PASSENGER CAR SANTA FE Item No. 74352 \$12.00



85' FULL-DOME PASSENGER CAR AMTRAK Item No. 74355 \$12.00

N SCALE OPERATING ACCESSORIES Standard Pack: 12



89' TRI-LEVEL with AUTOS SANTA FE Item No. 46502 \$16.00



250 TON CRANE & BOOM UNION PACIFIC Item No. 46611 \$18.00



250 TON CRANE & BOOM SANTA FE Item No. 46612 \$18.00

HO scale versions of our N scale Silver Series® rolling stock are shown on these pages for illustration purposes.



11.25" RADIUS CURVED TRACK (6/card) Item No. 44801 Standard Pack: 12 \$8.00



11.25" RADIUS TERMINAL RERAILER (1/card) Item No. 44802 Standard Pack: 12 \$4.00



CKO

8 - 1

19″ RADIUS CURVED TRACK (6/card) Item No. 44804 Standard Pack: 12 \$15.00




CCESSO

5" STRAIGHT TRACK (6/card) Item No. 44811 Standard Pack: 12 \$8.00



10" STRAIGHT TRACK (6/card) Item No. 44815 Standard Pack: 12 \$15.00



ASSORTED SECTIONS STRAIGHT TRACK (2 pieces each section) Item No. 44829 Standard Pack: 12 \$15.00



90 DEGREE CROSSING (1/card) Item No. 44841 Standard Pack: 6 \$12.00



REMOTE LEFT-HAND SWITCH (1/card) Item No. 44861 Standard Pack: 12 \$14.00



REMOTE RIGHT-HAND SWITCH (1/card) Item No. 44862 Standard Pack: 12 \$14.00



BUMPERS (2/card) Item No. 44890 Standard Pack: 12 \$5.00

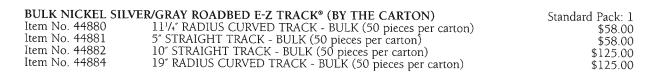


Snap-Fit Nickel Silver E-Z Track[®] with Gray Roadbed



N SCALE E-Z TRACK[®] SPINNER DISPLAY RACK Item No. 39997-1 Standard Pack: 1 \$50.00

The best way to begin or complete an in-store display of Bachmann's *E-Z Track*[®] products is with our N scale *E-Z Track*[®] Spinner Display. Designed to be free-standing on the counter, or to fit on top of our HO scale *E-Z Track*[®] display, the N scale Spinner has eight product positions. This is a great way to show your customers the benefits of N scale *E-Z Track*[®]. Contact your distributor or Bachmann sales representative to order your display today.





16 PIECE E-Z TRACK® PIER SET Item No. 44871 Standard Pack: 12 \$12.00



E-Z TRACK® CROSSING GATE Item No. 44879 Standard Pack: 6 \$20.00

55









Instant buildings for your railroad! The already-assembled models shown on these pages will add interest and realism to any N scale layout.



AUTO BODY SHOP Standard Pack: 12

Item No. 45708 \$9.00



DRIVE-IN BURGER STAND Item No. 45709 Standard Pack: 12 \$9.00



DRIVE-IN BANK Standard Pack: 12 Item No. 45804 \$9.00



SCHOOL HOUSE Standard Pack: 12

Item No. 45807 \$9.00



FARM HOUSE Standard Pack: 12





TWO STORY HOUSE Standard Pack: 12 Item No. 45813 \$9.00



NEW ENGLAND RANCH HOUSE Item No. 45814 Standard Pack: 12 \$9.00



FACTORYItem No. 45902Standard Pack: 12\$10.00



CAR SHOWROOM Standard Pack: 12

Item No. 45903 \$10.00





SHELL GAS STATION Standard Pack: 12



Standard Pack: 12

C

R



R



D

FREIGHT STATION Standard Pack: 12

Item No. 45907 \$10.00



PASSENGER STATION Standard Pack: 12

Item No. 45908 \$10.00




CONTEMPORARY HOUSE Standard Pack: 12

Item No. 45909 \$10.00



WATER TANK Item No. 45810 Standard Pack: 12 \$9.00



COUNTRY CHURCH Item No. 45815 Standard Pack: 12 \$9.00




COALING STATION Item No. 45811 Standard Pack: 12 \$9.00





ELECTRIC DIESEL HORN in OIL TANK Item No. 46708 Standard Pack: 12 \$20.00



DUAL CROSSING GATES Item No. 46720 Standard Pack: 12 \$12.00



5 5 0

STEAM WHISTLE in FREIGHT STATION Item No. 46709 Standard Pack: 12 \$20.00



BLINKING BRIDGE & TRESTLE (18 pieces) Item No. 46721 Standard Pack: 12 \$10.00



BLINKING OIL TANK Item No. 46712 Standard Pack: 12 \$12.00




BRIDGE & TRESTLE (31 pieces) Item No. 46723 Standard Pack: 12 \$10.00



FIGURE SET Item No. 42502 Standard Pack: 24 \$5.00

CROSSING GATES and SIGNALS (12 pieces) Item No. 42504 Standard Pack: 24 \$5.00





TELEPHONE POLES (12 pieces) Item No. 42506 Standard Pack: 24 \$5.00

ANIMAL SET Item No. 42505 Standard Pack: 24 \$5.00



RAILROAD and STREET SIGNS (24 pieces)Item No. 42513Standard Pack: 24\$5.00



ROAD CROSSING Item No. 42522 Standard Pack: 24 \$5.00




C

P



۵

TURNPIKE INTERCHANGEItem No. 45601Standard Pack: 12\$20.00



WINDMILL with FARM MACHINERYItem No. 45603Standard Pack: 12\$15.00



R

DAIRY BARNItem No. 45602Standard Pack: 12

rd Pack: 12 \$15.00



FARM OUTBUILDINGSItem No. 45604Standard Pack: 12

\$12.00

Some models on this page have been weathered and painted for illustration purposes.



DINER Item No. 45605

Standard Pack: 12

\$15.00

PLASTICVI



FROSTY BAR Item No. 45606

Standard Pack: 12 \$12.00




SPLIT LEVEL HOUSE Item No. 45607

Standard Pack: 12 \$20.00



CAPE COD HOUSES (2 per box)Item No. 45608Standard Pack: 12\$15.00



POLICE STATION with Police CarItem No. 45609Standard Pack: 12\$15.00



FIRE HOUSEwith Pumper Truck, Ladder Truck & Fire Chief CarItem No. 45610Standard Pack: 12\$20.00





SCHOOL HOUSE with
Item No. 45611Playground Equipment
Standard Pack: 12\$17.00







GREENHOUSE with FlowersItem No. 45615Standard Pack: 12

TRAILER PARK (3 Trailers & Flag Pole with Flag)Item No. 45612Standard Pack: 12\$15.00



TOWN HALL Item No. 45614

Standard Pack: 12

\$20.00

Some models on these pages have been weathered and painted for illustration purposes.

\$17.00





MOTEL Item No. 45618

Standard Pack: 12

\$15.00



ROADSIDE STAND Item No. 45621

Standard Pack: 12

\$15.00



TWO STORY HOUSE Item No. 45622

Standard Pack: 12



SIGNAL BRIDGE (Silver) Item No. 45623 Standard Pack: 12

\$15.00

Some models on these pages have been weathered and painted for illustration purposes.

\$17.00



RURAL TWO STORY HOUSE Item No. 45971 Standard Pack: 12 \$20.00



F®

RURAL STATION Standard Pack: 12

CV

Item No. 45972 \$20.00



S

D

PEDESTRIAN BRIDGE MODEL KIT (glues together)Item No. 45974Standard Pack: 12\$21.00



TRESTLE BRIDGEItem No. 45975Standard Pack: 12

\$15.00



UNION STATION Item No. 45976

Standard Pack: 12

\$15.00





LOADING PLATFORM & CROSSING SHANTY Item No. 45977 Standard Pack: 12 \$17.00



APARTMENT BUILDING Item No. 45980 Standard Pack: 12 \$17.00




LOG CABIN with RUSTIC FENCE Item No. 45982 Standard Pack: 12 \$15.00



HOBO JUNGLE (2 shacks, box car, outhouse)Item No. 45983Standard Pack: 12\$15.00



WATER TOWER Item No. 45978 Standard Pack: 12 \$12.00



COALING TOWER Item No. 45979 Standard Pack: 12 \$17.00



CATHEDRAL Item No. 45981 Standard Pack: 12 \$15.00



SHADE TREES - GREEN Item No. 49001 Standard Pack: 12 (3 per box) \$12.00



SHADE TREES -AUTUMN Item No. 49002 Standard Pack: 12 (3 per box) \$12.00



RUSTIC FENCE (12 pieces) Item No. 45984 Standard Pack: 12 \$17.00



Р



AIRPORT HANGAR with AIRPLANES Item No. 45986 Standard Pack: 12

RAILROAD **PEOPLE** with PAINT & BRUSH Item No. 45988 Standard Pack: 12

\$14.00



AIRPORT TERMINAL Item No. 45985

STICVIII F®

Standard Pack: 12

\$17.00



VEHICLE ASSORTMENT (bus, car, ambulance, fire trucks) Item No. 45987 Standard Pack: 12 \$14.00



SIGNS and **TELEPHONE POLES** Item No. 45989 Standard Pack: 12 \$12.00



COVERED BRIDGE

Standard Pack: 12

\$17.00

STREET and BOULEVARD Item No. 45990

\$17.00

PLATFORM FENCE with GATE Item No. 45991 Standard Pack: 12 \$12.00





Standard Pack: 12

LIGHTS

\$12.00


Item No. 45992


Some models on these pages have been weathered and painted for illustration purposes.

The Polar Express

Item No. 90036 Standard Pack: 1

It's "All aboard!" for a snowy journey that will warm your soul. Inspired by the classic children's book of the same name, The Polar Express train takes you on an imaginary Christmas Eve adventure to the North Pole. Once there, you can relive the story of a special gift from Santa that teaches how true believing comes straight from the heart. The Polar Express comes complete with a 4-6-0 steam locomotive (with operating headlight, smoke and speed-synchronized sound), coal tender, coach with lighted interior, observation car with lighted interior and drumhead, engineer and fireman figures. Also included are an $8'2'' \times 4'3''$ oval of track (20 pieces), power pack, illustrated "Bach Man" instruction manual and V format video instructions.





Custom made sleigh bell included with each set

Copyright © 1985 by Chris Van Allsburg. By arrangement with Houghton Mifflin Company. All Rights Reserved. Note: Sound system and passenger car lights require one 9V battery each for operation. Batteries are not included.





THE POLAR EXPRESS



"I looked through my window and saw a train standing perfectly still in front of my house. It was wrapped in an apron of steam. A conductor stood at the open door of one of the cars. — 'All aboard,' the conductor cried out. I ran up to him. 'Well,' he said, 'are you coming?' 'Where,' I asked. 'Why to the North Pole of course,' was his answer. This is the Polar Express.' I took his outstretched hand and he pulled me aboard."

READY-TO-RUN ELECTRIC TRAIN SET . AUTHENTIC LARGE SCALE

The Royal Blue

۵

Item No. 90016 Standard Pack: 1

The Royal Blue is a regal addition to any railroad. This classic train treated the prominent and powerful to first class service between New York City and Washington, D.C. at the turn of the last century. Beautiful in its distinctive cobalt blue, silver and gold paint scheme, this train is a must for collectors. The Royal Blue comes complete with a 4-6-0 steam locomotive (with operating headlight, smoke and speed-synchronized sound), coal tender, combine with operating door and lighted interior, observation car with lighted interior and drumhead, and engineer and fireman figures. Also included are an $8'2'' \ge 4'3''$ oval of track (20 pieces), power pack, and illustrated "Bach Man" instruction manual.




The Ringmaster

ltem No. 90020 Standard Pack: 1

Audience and performers, musicians and animals all listen to the command of his voice. It's the ringmaster who directs the action in the circus ring! Our Ringmaster will command your attention as an impressive set in our Big Haulers® line. Its 4-6-0 steam locomotive (with operating headlight, smoke and speed-synchronized sound) pulls a coal tender, elephant car, cage car with bear and gorilla cages, and advertising car. The set also includes an Emmett Kelly, Jr. collectible figure, 8'2" x 4'3" oval of track (20 pieces), power pack, illustrated "Bach Man" instruction manual and VHS format video instructions.





ALL SETS ARE READY TO RUN AND PROTECTED BY BACHMANN'S EXCLUSIVE LIFETIME LIMITED WARRANTY. Note: Sound system and passenger car lights (if applicable) require one 9V battery each for operation. Batteries are not included.

Great Northern Express

0

Item No. 90031 Standard Pack: 1


Coming from his high altitude home on ridges and crags is "Rocky the Goat," the mountain goat that takes his place on the corporate logo of the Great Northern Railroad. Rocky the Goat now rides this Great Northern Express train set which comes complete with a 4-6-0 steam locomotive (with operating headlight, smoke and speed-synchronized sound), coal tender, combine with operating door and lighted interior, observation car with lighted interior and drumhead, and engineer and fireman figures. Also included are an 8'2" x 4'3" oval of track (20 pieces), power pack, illustrated "Bach Man" instruction manual and VHS format video instructions.

The Bumble Bee Item No. 90032 Standard Pack: 1

Wearing its coat of yellow and black is the famous *Bumble Bee* of the Denver Rio Grande & Western Railroad. Famous for its brilliant color scheme, this *Bumble Bee* set comes complete with a 4-6-0 steam locomotive (with operating headlight, smoke and speed-synchronized sound), coal tender, combine with operating door and lighted interior, observation car with lighted interior and drumhead, and engineer and fireman figures. Also included are an 8'2" x 4'3" oval of track (20 pieces), power pack, illustrated "Bach Man" instruction manual and VHS format video instructions.



948







ALL SETS ARE READY TO RUN AND PROTECTED BY BACHMANN'S EXCLUSIVE LIFETIME LIMITED WARRANTY. Note: Sound system and passenger car lights (if applicable) require one 9V battery each for operation. Batteries are not included.

71

Tweetsie Railroad

Item No. 90033 Standard Pack: 1

Originally carrying passengers through the Blue Ridge mountains from Johnson City, Tennessee to Boone, North Carolina was the East Tennessee & Western North Carolina Railroad (ET&WNC). Operating today and listed on the National Register of Historic Places, you'll understand this train's nickname when you hear the "Tweetsie's" whistle echoing across the valleys of the Blue Ridge. This Tweetsie Railroad train set comes complete with a 4-6-0 steam locomotive (with operating headlight, smoke and speed-synchronized sound), coal tender, flat car with logs, box car, combine with operating door and lighted interior, and engineer and fireman figures. Also included are an $8'2'' \times 4'3''$ oval of track (20 pieces), power pack, illustrated "Bach Man" instruction manual and VHS format video instructions.

Rocky Mountain Express

Item No. 90034 Standard Pack: 1

Crossing the Rocky Mountains was a daunting task, but for the railroad companies of late 1800's, no obstacle was too great to overcome. Making the dream a reality were brave men and mighty machines like the *Rocky Mountain Express*. This set comes complete with a 4-6-0 steam locomotive (with operating headlight, smoke and speed-synchronized sound), wood tender, reefer and bobber caboose. Also included are a 5'4" x 4'3" oval of track (14 pieces), power pack, illustrated "Bach Man" instruction manual and VHS format video instructions.



LINVILLE RIVER

A THE PARTY OF THE

E

274



ALL SETS ARE READY TO RUN AND PROTECTED BY BACHMANN'S EXCLUSIVE LIFETIME LIMITED WARRANTY. Note: Sound system and passenger car lights (if applicable) require one 9V battery each for operation. Batteries are not included.

Night Before Christmas™

al

Item No. 90037 Standard Pack: 1

Perhaps there is no other gift more fun to find under the Christmas tree than a brand new train. Delivering its promise of magic and delight is the *Night Before Christmas* train set. The *Night Before Christmas* comes complete with a 4-6-0 steam locomotive (with operating headlight, smoke and speed-synchronized sound), tender with coal load, gondola, bobber caboose and Santa figure. Also included are a 5'4" x 4'3" oval of track (14 pieces), power pack, illustrated "Bach Man" instruction manual and VHS format video instructions.


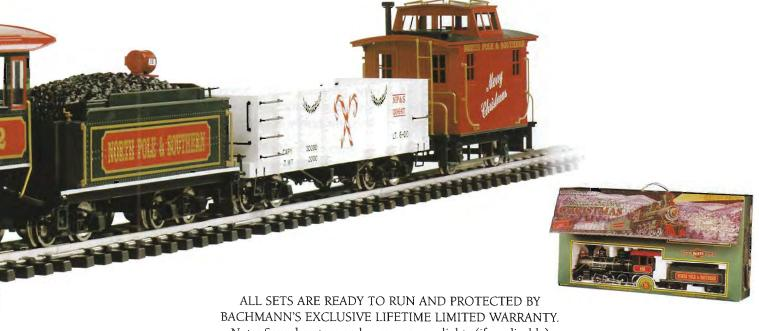


Photo courtesy of Hesston Steam Museum, Hesston, Indiana

OCOMOTIVES





BACHMANN'S EXCLUSIVE LIFETIME LIMITED WARRANTY. Note: Sound system and passenger car lights (if applicable) require one 9V battery each for operation. Batteries are not included.

1:20.3 Baldwin Industrial 2–6–0 Mogul Mission Steam Locomotive and Tender

Standard Pack: 1 \$200.00

A new addition to our Big Haulers® line, this industrial 2-6-0 Mogul locomotive is a perfect companion to our Anniversary Edition 4-6-0 ten-wheeler. Modeled after a standard Baldwin steamer, these locomotives were used for a variety of applications throughout the first half of the 20th Century.

Ideal for indoor and outdoor railroads, this 2-6-0 Mogul is loaded with dozens of prototypical details similar to our Anniversary 4-6-0, including a metal slide valve, extensive backhead detail, separately applied detail parts, and a precision motor. MIDWEST QUARRY & MINING CO. Item No. 81696

COLORADO MINING CO. Item No. 81697

YELLOW PINE LUMBER CO. Item No. 81698

PAINTED UNLETTERED (black) Item No. 81699



۵


Anniversary Edition 4-6-0 Steam Locomotive

Standard Pack: 1

\$300.00

The 4-6-0 has long served as the backbone of our Large Scale line, providing motive power to Bachmann *Big Haulers*[®] sets for over a decade. With over 1 million sold, the 4-6-0 has helped bring the hobby of model railroading to people around the world.

Nicknamed the "Annie" by posters on the "Ask the Bach Man" message board at www.bachmanntrains.com, we're happy to offer this special anniversary edition 4-6-0 Steam Locomotive. With the latest drive mechanism, metal siderods, and separate detail parts including separate piping and all metal handrails, this 4-6-0 is a locomotive that Mr. Baldwin & Company would be proud to call their own.



White Pass

10




۵

DENVER & RIO GRANDE Item No. 81097



ET & WNC Item No. 81098



PAINTED UNLETTERED Item No. 81099



PENNSYLVANIA RAILROAD Item No. 81092 EAST BROAD TOP Item No. 81093 RIO GRANDE SOUTHERN Item No. 81094





OPEN STREETCAR With motorman and conductor figures, interior lighting, diode directional headlights and flip-over seats. Item No. 93938 Standard Pack: 3 \$118.00



CLOSED STREETCAR With motorman and conductor figures, interior lighting, diode directional headlights. Item No. 93939 Standard Pack: 3 \$118.00



CHRISTMAS STREETCAR with SANTA Christmas Streetcar with Santa Claus motorman and elf conductor figures, interior lighting and diode directional headlights. Item No. 93941 Standard Pack: 3 \$148.00

Hand Cars


These single, self-propelled cars feature skew-wound motors and all-gear drive. Each car and trailer can be uncoupled if desired.



HAND CAR, TRAILER, 3 FIGURES & TOOLS You'll go head over heels for these cart wheels: our "Gandy Dancer" hand car and tool trailer combination. Complete with three crew figures and an assortment of separately molded "track gang" tools. Item No. 96201 Standard Pack: 6 \$94.00



Complete with Santa, two elves, presents and a candystripe crossbuck. Item No. 96241 Standard Pack: 6 \$105.00



Products may vary from photograph.

1:20.3 Ore Cars with Metal Wheels

NG

ST

0



Standard Pack: 6

\$90.00

Based on the side dump cars named Large Scale Rolling Stock of the Year in *Model Railroader* magazine's Reader's Choice Awards, we offer three new 1:20.3 scale ore cars. Two are upgraded versions of the original car, and the third is a V dump car. All cars are packed three to a box.

SIDE DUMP CAR - brown (not shown) Item No. 92502

WOOD SIDE DUMP CAR - black (not shown) Item No. 92503

V DUMP CAR (not shown) Item No. 92504

Reefers

\$50.00



GREAT CENTRAL

GREAT CENTRAL FAST FREIGHT LINE Item No. 93205



NATIONAL DESPATCH Item No. 93276



PAINTED UNLETTERED Item No. 93270



Box Cars

Standard Pack: 6

\$50.00








PENNSYLVANIA RAILROAD UNION LINE Item No. 93368



Item No. 93364



"BACH-MAN" BOX CAR Item No. 93388 Leaping from his message board on www.bachmanntrains.com, the "Bach-Man" spreads the fun of model railroading with his very own box car.



Item No. 93370











\$50.00



FLAT with LOGS (PAINTED UNLETTERED) Item No. 98470



SOUTHERN Item No. 98204



ltem No. 98205



PAINTED UNLETTERED Item No. 98270

EAST BROAD TOP with Vulcan Trucks (not shown) Item No. 98230





LOG CAR with LOGS Item No. 98490 Winner — 1997 Model Railroader Reader's Choice Award for "Large Scale Rolling Stock of the Year"

Wood Ore Cars Standard Pack: 6

\$50.00



PENNSYLVANIA RAILROAD Item No. 98514



PAINTED UNLETTERED Item No. 98570



Cabooses with Center Cupola & Interior Standard Pack: 6 \$71.00



Item No. 93811





LUMBER CO. Item No. 93830





Item No. 93827

Bobber & Logging Cabooses

RO

۵

Standard Pack: 6

\$40.00

INGSTOCK

LARGE SCALE BIG HAULERS® BOBBIN' & LOGGIN'

With colors to match existing Bachmann motive power, motive power to come, or a custom railroad, five cars are bobbin' and loggin' down a track near you. Our Bobber Caboose is available in two roadnames, and our Logging Caboose is available in three roadnames. These cars have all-metal wheels.



PENNSYLVANIA

Item No. 93114



WHITE PASS

Item No. 93119



PAINTED UNLETTERED

Item No. 93170



ELY THOMAS

Item No. 93127



PARDEE & CURTIN


Item No. 93177



ROLLING STOCK

0

ca





Jackson Sharp Passenger Cars Ride in style! These classic passenger cars feature track-powered

Ride in style! These classic passenger cars feature track-powered interior lighting (except Baggage Car as per prototype) and metal handrails. All cars Standard Pack: 4







COACH SOUTH PACIFIC COAST Item No. 89191 \$75.00



COMBINE SOUTH PACIFIC COAST Item No. 89192 \$75.00



FULL BAGGAGE SOUTH PACIFIC COAST Item No. 89193 \$75.00



OBSERVATION SOUTH PACIFIC COAST Item No. 89194 \$85.00





FULL BAGGAGE DENVER & RIO GRANDE Item No. 89093 \$75.00



OBSERVATION DENVER & RIO GRANDE Item No. 89094 \$85.00



Jackson Sharp Passenger Cars Ride in style! These classic passenger cars feature track-powered

Ride in style! These classic passenger cars feature track-powered interior lighting (except Baggage Car as per prototype) and metal handrails. All cars Standard Pack: 4 Winner — 2000 Model Railroader Reader's Choice Award for "Large Scale Rolling Stock of the Year"





COACH EAST TENNESSEE & WESTERN NORTH CAROLINA Item No. 89291 \$75.00



COMBINE

EAST TENNESSEE & WESTERN NORTH CAROLINA Item No. 89292 \$75.00



FULL BAGGAGE EAST TENNESSEE & WESTERN NORTH CAROLINA Item No. 89293 \$75.00



OBSERVATION EAST TENNESSEE & WESTERN NORTH CAROLINA Item No. 89294 \$85.00



GFR

COACH WHITE PASS & YUKON Item No. 89391 \$75.00



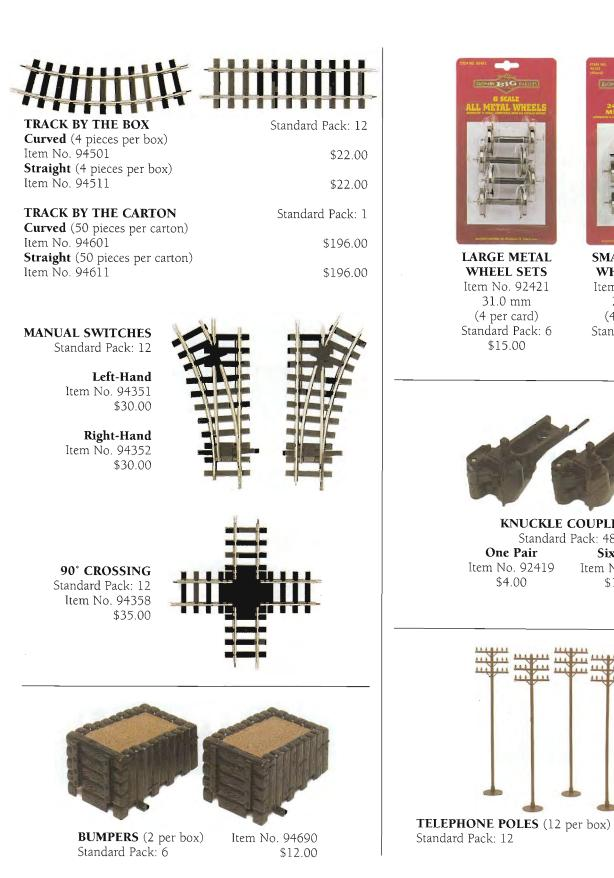
COMBINE WHITE PASS & YUKON Item No. 89392 \$75.00



FULL BAGGAGE WHITE PASS & YUKON Item No. 89393 \$75.00



OBSERVATION WHITE PASS & YUKON Item No. 89394 \$85.00



۵ ù




CESSOR

8.

SMALL METAL WHEEL SETS Item No. 92422 24.5 mm (4 per card) Standard Pack: 6 \$15.00



KNUCKLE COUPLERS Standard Pack: 48 Six Pairs Item No. 92420 \$16.00



\$10.00



Figures



Standard Pack: 48 CONDUCTOR ltem No. 92311 **SEATED FIGURE** STATION AGENT with HAT & COAT **FOREMAN BRAKEMAN** with LANTERN FIREMAN with SHOVEL

Item No. 92312 Item No. 92313 Item No. 92314 Item No. 92315

\$5.00

Item No. 92316



Standard Pack: 12	\$5.00
SEATED ENGINEER	Item No. 92331
MOTORMAN with	
BLUE UNIFORM	Item No. 92332
CONDUCTOR with	
BLUE UNIFORM	Item No. 92333
POSEABLE MAN	
with BOWLER HAT	Item No. 92341
POSEABLE MAN	
with CAP	Item No. 92342

Standard Pack: 12 SANTA CLAUS with SACK **STANDING ELF** ELF with LANTERN SITTING ELF







Accessories



TRACK TOOLS Standard Pack: 48 Item No. 92411 \$5.00 each



TWO CHICKEN CRATES SIX MILK CANS **TWO LARGE SHIPPING CRATES TWO SMALL SHIPPING CRATES** FOUR BARRELS **ONE TRUNK ONE HAND TRUCK** Standard Pack: 48

Item No. 92412 Item No. 92413 Item No. 92414 Item No. 92415 Item No. 92416 Item No. 92417 Item No. 92418 \$5.00 each



2.



CCESSOR

SPECTRUM® "MAGNUM ULTRA PLUS" (appropriate for all scales) Item No. 44285

\$125.00

If you're looking for power, look no further than our 2.5 amp "Magnum Ultra Plus" power pack. Dual meters monitor amp and volt output for precision control. Features include: precision throttle control, master power switch, momentum switch, brake switch, directional control, lighted DC amp and volt meters, LED overload indicator light, AC output for accessories, fixed DC output for expansion, and shockproof casing.



WERPACKS



SPECTRUM® "MAGNUM" (appropriate for all scales) Item No. 44281 \$50.00 Great railroad journeys start with this 0.9 amp power pack with directional control. Features include: precision throttle control, master power switch, directional control, AC output for accessories and shockproof casing.



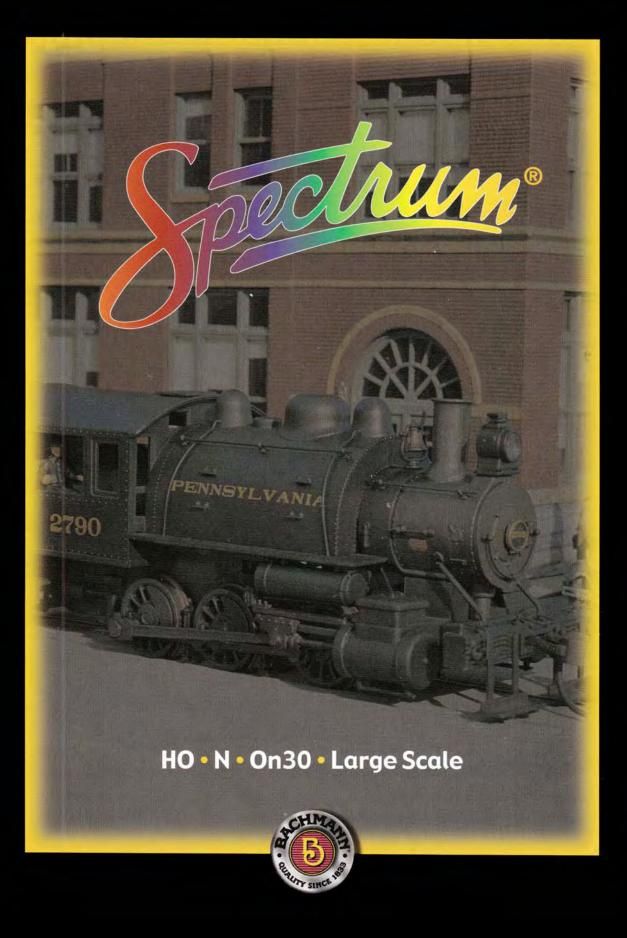
BACHMANN TRAINS


NOW THAT'S THE WAY TO RUN A RAILROAD"

ILLUMINATED SIGN Item No. 39005 Standard Pack: 1 \$70.00




BACHMANN WALL CLOCK Item No. 39009 Standard Pack: 1 \$25.00





Set design and photography by Ken Patterson



HO Scale AcelaSM Express

an E-Z Track[®] set Item No. 01202 Standard Pack: 1

The high-speed passenger train that revolutionized rail travel comes to layouts everywhere courtesy of Bachmann Industries. As an official Amtrak licensee of the *Acela Express* train, Bachmann is proud to present this model in our award-winning *Spectrum*[®] line. Our *Acela Express* features the latest in technology and tool making, and its powerful locomotive can reach scale speeds of 150 mph or more. The *Acela Express* set comes complete with: dual locomotives (one powered, one non-powered), a first class passenger car, business class passenger car, and Cafe Acela car. Also included are a 22" radius, 63" x 45" nickel silver *E-Z Track*[®] oval, *Spectrum*[®] power pack, and VHS format video with assembly instructions.

63" x 45" Oval

Locomotive features:

- interior selector switch for choice between rail or pantograph operation
- die cast gear towers and chassis
- 5 pole, skew-wound, precision balanced motor
- working directional headlights, ditch lights and markers
- operating doors
- DCC ready

Passenger Car features:

- tilting chassis to travel smoothly around curves at high speeds
- flush windows
- lighted interiors
- blackened RP25 wheels
- photo etched, blackened brass inserts on air ducts
- finescale interior detail including passenger seats and tables







A typical AcelaSM Express consist includes: 2 Locomotives, 1 First Class, 1 Cafe AcelaSM, 1 End-Business and 3 Business Class Cars. For separate sale cars to make up this arrangement, see the following page.



DUAL LOCOMOTIVES



CAFE ACELA[™]



FIRST CLASS







Note: a typical AcelaSM Express train consist includes: 2 Locomotives, 1 First Class, 1 Cafe AcelaSM, 1 End-Business and 3 Business Class Cars.

For best performance and prototypical accuracy, the *Acela[™] Express* is recommended for use on curves with a minimum radius of 22 inches.

HO Scale Acela^{s™} Express Locomotives and Passenger Cars

AcelaSM Express locomotives and passenger cars are available individually. Modelers can accurately duplicate Amtrak's standard eight-car, high-speed commuter train by adding additional passenger cars to the Spectrum® AcelaSM Express train set (shown on the previous page with features listed). The separate sale cars also allow rail enthusiasts to build their own train one car at a time. Our separate locomotives and passenger cars have the same finescale details as the models in the ready-to-run set, and are part of our award-winning Spectrum[®] series.

Locomotives

DUAL LOCOMOTIVES

(one powered, one non-powered) Item No. 81949 Standard Pack: 6 \$150.00

Passenger Cars

CAFE ACELA[™] Item No. 89941

FIRST CLASS Item No. 89942

BUSINESS CLASS Item No. 89943

END-BUSINESS CLASS Item No. 89944


Standard Pack: 6 \$40.00













The Patriot

In honor of Amtrak's named passenger service between Washington, D.C. and Boston, Massachusetts, our *Patriot* features all-premium components including Bachmann's exclusive nickel silver *E-Z Track*[®] snap-fit track and roadbed system, plus:

• Spectrum[®] F40PH diesel locomotive with operating headlight

- three lighted Amfleet passenger cars
- 63" x 38" oval of nickel silver *E-Z Track*[®] with 12 pieces curved track, 5 pieces straight track and 1 plug-in terminal rerailer
- Spectrum[®] power pack
- illustrated "Bach Man" instruction manual

Standard Pack: 4 AMTRAK Item No 01104



Body Mounted E-Z Mate® Mark II Couplers



đ

WESTERN MARYLAND Item No. 01122 Baldwin 2-8-0 Consolidation with Tender and 3 Freight Cars Standard Pack: 4



TERN MARYLAND

WESTERN PACIFIC Item No. 01124 Baldwin 2-8-0 Consolidation with Tender and 3 Freight Cars Standard Pack: 4

ROCK ISLAND Item No. 01125 Baldwin 2-8-0 Consolidation with Tender and 3 Freight Cars

ler and 3 Freight Cars Standard Pack: 4



Body Mounted E-Z Mate® Mark II Couplers



The Baldwin 2-8-0 locomotives in *The Frontiersman* train sets were voted "1998 Product of the Year" by the readers of *Model Railroader* magazine.

The Frontiersman

These *Frontiersman* freight sets come complete with Bachmann's exclusive *E-Z Track*[®] snap-fit track and roadbed system, plus:

- a Baldwin 2-8-0 locomotive with tender and operating headlight
- open quad hopper
- plug door box car
- extended vision caboose
- 56" x 38" oval of nickel silver E-Z Track[®] including 12 pieces of curved track,
 3 pieces straight track and 1 plug-in terminal rerailer
- Spectrum[®] power pack
- VHS video with assembly instructions



۵

BALTIMORE & OHIO Item No. 01127 Baldwin 2-8-0 Consolidation with Tender and 3 Passenger Cars Standard Pack: 4

The Baldwin 2-8-0 locomotives in *The Explorer* train sets were voted "1998 Product of the Year" by the readers of *Model Railroader* magazine.



SOUTHERN Item No. 01131 Baldwin 2-8-0 Consolidation with Tender and 3 Passenger Cars Standard Pack: 4

NEW YORK CENTRAL

C IIIIII

Item No. 01132 Baldwin 2-8-0 Consolidation with Tender and 3 Passenger Cars Standard Pack: 4

SANTA FE (not shown)

Item No. 01133 Baldwin 2-8-0 Consolidation with Tender and 3 Passenger Cars Standard Pack: 4



The Explorer

As steam trains made their way over the rails, they explored an ever-changing landscape. Each day brought new adventures and new excitement! This *Explorer* train set comes complete with Bachmann's exclusive *E-Z Track*[®] snap-fit track and roadbed system, plus:

- Baldwin 2-8-0 locomotive with tender and operating headlight
- combine with interior lighting

- coach with interior lighting
- observation car with interior lighting
- 63" x 45" oval of nickel silver
 E-Z Track[®] including 16 pieces of
 22" radius curved track, 3 pieces straight
 track and 1 plug-in terminal rerailer
- Spectrum[®] power pack
- VHS video with assembly instructions



Body Mounted E-Z Mate® Mark II Couplers



HO Scale Baldwin 4–6–0 Steam Locomotive

The 4-6-0 Steam Locomotive was a standard addition to most early 20th century railroads. Much like the 2-8-0 Consolidation, the 4-6-0 "ten wheeler" was a go-anywhere, do-anything locomotive that carried freight and passenger cars, and was also used for industrial applications. Our model replicates a "catalog standard" Baldwin locomotive built between 1905 and 1910, representing both high and low boiler prototypes. The 4-6-0s were utilized throughout the steam era, with some locomotives seeing use in the American South as late as the 1950's.

Features include:

- DCC ready
- high and low boiler versions (per prototype)
- tender style varies with boiler height
- all metal Walschaerts valve gear
- operating headlight
- finescale metal detail parts including separately applied bell, whistle, domes and piping
- detailed backhead
- RP25 metal wheels
- E-Z Mate® Mark II couplers on front and rear

PAINTED UNLETTERED (black) - Low Boiler Item No. 82301

MARYLAND & PENNSYLVANIA - Low Boiler Item No. 82302

UNION PACIFIC - Low Boiler Item No. 82303

SOUTHERN (black) - Low Boiler Item No. 82304

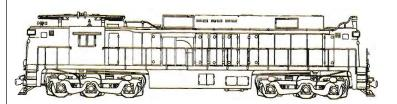
NEW YORK CENTRAL - High Boiler Item No. 82305

CHICAGO NORTHWESTERN - High Boiler Item No. 82306

PAINTED UNLETTERED (black) - High Boiler Item No. 82307

Standard Pack: 6 \$175.00





HO Scale GE E33 Electric Locomotive

Built in 1956-57 by the General Electric company for the Virginian Railway's electrified lines, the *GE E33* locomotive was primarily used to move coal from the mines to industrial locations. As a 3300 horsepower locomotive, it was well suited to traverse mountainous terrain. After Norfolk & Western acquired the Virginian Railway in 1960, its twelve *GE E33* locomotives were sold and resold to a number of US railroads where they continued their long careers.

Features include:

- DCC ready
- die cast frame
- operating pantograph
- 5 pole skew wound motor
- dual flywheel and die cast gear box
- 12-wheel drive
- working headlight
- RP25 metal wheels
- prototypically accurate paint schemes
- two road numbers available per roadname
- E-Z Mate® Mark II couplers

VIRGINIAN (two roadnumbers) Item No. 82402

NORFOLK & WESTERN (available with and without roadnumber) Item No. 82403

NEW HAVEN (two roadnumbers) Item No. 82404


PENN CENTRAL (two roadnumbers) Item No. 82405

CONRAIL (two roadnumbers) Item No. 82406

Standard Pack: 6 \$130.00



Body Mounted E-Z Mate[®] Mark II Couplers





HO Scale USRA Heavy Mountain 4-8-2 Steam Locomotive

Built by Alco and Baldwin between 1918 and 1926, the USRA Heavy Mountain 4-8-2 steam locomotive was the faster, more powerful version of the USRA Light Mountain. Used for high speed passenger and freight service, the USRA Heavy Mountain's larger boiler helped power the locomotive over rough mountain terrain. After more than two and half years of development, we're pleased to introduce the USRA Heavy Mountain 4-8-2 into our Spectrum[®] line. These locomotives have prototypically accurate detail parts that make each roadname unique.

Features include:

- DCC ready
- glowing firebox
- precision can motor
- hidden drive train
- metal motor bearings
- balanced flywheel
- separately applied domes, stack and cab
- die cast detail parts including, stanchions, bell, whistle, handrails, grab irons, cut levers, and flying pumps (accurate per prototype)
- metal piping and sanding lines







HO Scale F40 PH Diesel Locomotives

We're pleased to re-introduce one of our most popular *Spectrum*[®] diesel locomotives with all new tooling and a new drive system.

Features include:

- DCC ready
- 5-pole, skew wound motor with hardened carbon brushes
- 8 wheel drive
- dual flashing electronic strobes (per prototype)
- die cast chassis
- finescale detail parts including metal grab irons, windshield wipers, horns, and coils
- open fans with blades
- prototypically accurate Blumberg M truck design
- lighted number boards
- RP25 metal wheels
- E-Z Mate® Mark II couplers

- flush cab window glazing
- lettered builders plate
- · detailed cab interior
- painted crew figures
- all metal valve gear with blackened or polished siderods (per prototype)
- die cast driver spokes and counterweights
- RP25 metal wheels
- realistic load in tender
- E-Z Mate® Mark II couplers

PAINTED UNLETTERED with Large Coal Tender Item No. 82501

SOUTHERN PACIFIC with Oil Tender Item No. 82502

CHESAPEAKE & OHIO J2 with Flying Pumps and Vandy Tender Item No. 82503

NORFOLK & WESTERN with Large Coal Tender Item No. 82504

RF & P with Large Coal Tender Item No. 82505

ILLINOIS CENTRAL with Large Coal Tender Item No. 82506

Standard Pack: 6 \$200.00



Body Mounted E-Z Mate® Mark II Couplers

AMTRAK PHASE II with Strobe Lights Item No. 87023

AMTRAK PHASE III with Strobe Lights Item No. 87024

AMTRAK PHASE IV with Strobe Lights (not shown) Item No. 87025

NJ TRANSIT Item No. 87026

Standard Pack: 6 \$85.00





Body Mounted E-Z Mate® Mark II Couplers













Body Mounted E-Z Mate[®] Mark II Couplers



HO Scale 80 Ton, Three Truck Shay

The Shay, one of the most unique steam locomotives ever conceived, comes to HO scale modelers in *Spectrum*[®] quality equivalent to our award-winning Large Scale Shay. Designed to power your logging or mining operations, this standard gauge workhorse features a steel- or wood-style cab appropriate to prototype.

Features include:

- DCC ready
- operating headlight and directional lighting
- complete prototype drive train
- scale metal driveline
- precision sealed can motor with metal motor bearings
- separately applied stack, domes and cab
- separate detail parts, including bell, whistle, pop valves, cut levers and handrails
- separate sanding lines
- detailed cab interior
- lighted firebox
- finescale deadwoods (pilot beams)
- operating piston rods and valve gears
- finescale brake rigging and double truss rods
- RP25 wheels with tapered spokes on locomotive and tender
- E-Z Mate® Mark II couplers

Standard Pack: 6 \$275.00

PAINTED UNLETTERED (Wood Cab) Item No. 81901

PAINTED UNLETTERED (Steel Cab) Item No. 81902

GREENBRIER & ELK RIVER (Wood Cab) Item No. 81903

ELY-THOMAS LUMBER CO. (Wood Cab) Item No. 81904





σ

num

CENIC RAILRO

HO Scale 80 Ton, Three Truck Shay (continued)

WEYERHAEUSER TIMBER (Steel Cab) Item No. 81905

CASS SCENIC RAILROAD (Steel Cab) Item No. 81906

PAINTED UNLETTERED with OIL BURNER (Steel Cab) Item No. 81907

W. M. RITTER LUMBER CO. (Wood Cab) Item No. 81908

W. V. P. & P. (Wood Cab) Item No. 81909









The readers of *Model Railroader* magazine voted the 80 *Ton, Three Truck Shay* as 2000 "HO Locomotive of the Year" and 2000 "Product of the Year."





Body Mounted E-Z Mate[®] Mark II Couplers





HO Scale 2-10-0 Russian Decapod

With the advent of the Bolshevik Revolution in 1917, the Baldwin Locomotive Works was forced to stop shipment of over 100 2-10-0 locomotives originally bound for Czarist Russia. These "orphan" locomotives later found homes with American railroad companies and helped relieve a scarcity of motive power following World War I. Faithful to detail, each roadname of this *Spectrum*[®] model has been customized per prototype.

Features include:

- DCC ready
- operating headlight
- completely hidden drive train
- belt/flywheel drive
- 5-pole precision sealed can motor
- precision balanced brass flywheel
- metal motor bearings
- separately applied stack, domes and cab
- metal detail parts, including bell, whistle, pop valves, cut levers, handrails and stanchions
- separate sanding lines
- highly detailed cab interior
- fully painted crew figures
- siderods blackened per prototype
- rust colored, magnetically operated *E-Z Mate*[®] knuckle couplers in front and rear
- diecast, finescale driver spokes



Tender features:

- hand tooled coal load
- detailed coal boards
- metal handrails
- detailed underframe
- all-wheel electrical pickup

PAINTED UNLETTERED Item No. 81701

WESTERN MARYLAND "Fireball" Item No. 81702

ATLANTIC COAST LINE Item No. 81703

ERIE Item No. 81704

FRISCO (with doghouse) Item No. 81705

Standard Pack: 6 \$170.00



BODY MOUNTED E-Z MATE[®] MARK II COUPLERS

New Roadnames Available in 2002

SEABOARD AIRLINE Item No. 81706 SUSQUEHANNA Item No. 81707

NASHVILLE, CHATTANOOGA & ST. LOUIS (with Cap Stack) Item No. 81708 **A.T.S.F.** Item No. 81709

















BODY MOUNTED E-Z MATE[®] MARK II COUPLERS



HO Scale 0-6-0 Saddle Tank Switcher

A classic Alco locomotive perfect for a variety of industrial and yard switching applications, this 0-6-0 tank locomotive with fuel bunker excels at low-speed operation.

Features include:

• DCC ready

- operating headlight
- hidden drive train
- low speed gear box
- precision balanced brass flywheel
- metal motor bearings
- metal detail parts, including bell, whistle, handrails and stanchions
- detailed cab interior
- painted crew figures
- blackened main and side rods
- rust colored, magnetically operated *E-Z Mate*[®] couplers, front and rear

PAINTED UNLETTERED Item No. 81801

UNION PACIFIC ltem No. 81804

PENNSYLVANIA Item No. 81802

Item No. 81805

SANTA FE Item No. 81803 Standard Pack: 6 \$85.00

SOUTHERN

NEW -


New Roadnames Available in 2002

MIDWEST QUARRY & MINING (not shown) Item No. 81806

> WEYERHAEUSER (not shown) Item No. 81807

COLORADO MINING CO. (not shown) Item No. 81808





HO Scale USRA 4–8–2 Light Mountain

Item No. 81601

SOUTHERN Item No. 81602 new roadnumber available: #1489

PAINTED UNLETTERED (not shown)



UNION PACIFIC Item No. 81603 new roadnumber available: #7007



NASHVILLE, CHATTANOOGA & ST. LOUIS Item No. 81604 new roadnumber available: #556



NEW YORK, NEW HAVEN & HARTFORD Item No. 81605 new roadnumber available: #3304



MISSOURI PACIFIC Item No. 81606 new roadnumber available: #5303



SOUTHERN PACIFIC Item No. 81607 new roadnumber available: #4302





HO Scale USRA 4-8-2 Light Mountain (cont'd)

World War I created a pressing need for additional motive power within the United States. Under the direction of the United States Railroad Administration (USRA), locomotive designs were standardized for production and maintenance efficiency. In the years during and immediately following the war, 5,100 locomotives were produced to twelve standard USRA designs. Our *Light Mountain* was one of them. This *Spectrum*[®] model is a beautiful representation of a locomotive important to both commerce and history.

Features include:

- DCC ready
- glowing firebox
- belt drive for see-through clearance between boiler and diecast frame
- completely hidden drive train
- precision, sealed can motor
- metal motor bearings
- precision-balanced brass flywheel
- locomotive and tender electrical pickup
 quiet, strong performance without traction tires
- operating headlight
- separately applied stack, domes and cab (convenient for kitbashing)

- many metal detail parts including: stanchions, bell, whistle, handrails, grab irons and cut levers
- separate sanding lines
- lettered builders plate
- flush cab window glazing, front and sides
- fully painted crew figures
- highly detailed cab interior
- separate power reverse
- separate running boards with safety tread
- detailed air pump with lines and fittings
- separately detailed leaf springs



- finescale pilot
- body mounted NMRA coupler pockets
- full valve gear
- siderods blackened or polished (per prototype)
- sprung axles on 2nd driver for best pickup and tracking performance
- diecast, finescale driver spokes and counterweights
- diecast trailing truck with spoked wheels
- blackened metal wheels

Standard Pack: 6 \$170.00



LOUISVILLE & NASHVILLE Item No. 81608



NEW YORK, ONTARIO & WESTERN Item No. 81609



FRISCO Item No. 81610



Body Mounted E-Z Mate® Mark II Couplers





vhistle, handrails, • b : levers • fu ines • si plate (p















HO Scale Baldwin 2–8–0 Consolidation Steam Locomotive

Modeled to show the 2-8-0 as manufactured by the Baldwin Locomotive Works at the zenith of its popularity, this locomotive features a belt drive and completely hidden drive train for see-through clearance between the boiler and diecast frame.

Features include:

- 5 pole skew-wound motor
- belt/flywheel drive
- all metal chassis
- no traction tires
- metal side-rods
- metal wheels under tender with pickup



Body Mounted E-Z Mate® Mark II Couplers

DCC ready

PAINTED UNLETTERED (not shown) Item No. 11410

UNION PACIFIC (black & silver) new roadnumber available: #723 Item No. 11411

BALTIMORE & OHIO new roadnumber available: #2788 Item No. 11412

SOUTHERN (green) Item No. 11413

WESTERN MARYLAND ("Fireball") new roadnumber available: #758 Item No. 11414

SANTA FE new roadnumber available: #2518 Item No. 11415

BOSTON & MAINE new roadnumber available: #2362 Item No. 11416



0 0

anum





HO Scale Baldwin 2–8–0 Consolidation (continued)

ROCK ISLAND new roadnumber available: #2121 Item No. 11418

NICKEL PLATE ROAD new roadnumber available: #496 Item No. 11419

NEW YORK CENTRAL new roadnumber available: #1139 Item No. 11420

WESTERN PACIFIC new roadnumber available: #22 Item No. 11421

CLINCHFIELD new roadnumber available: #307 Item No. 11422

Standard Pack: 6 \$135.00











The readers of *Model Railroader* magazine voted the 2-8-0 *Consolidation* as 1998 "HO Locomotive of the Year" and 1998 "Product of the Year."











HO Scale Baldwin 2–8–0 Consolidation (continued)

MAINE CENTRAL Item No. 11424

NASHVILLE, CHATTANOOGA & ST. LOUIS Item No. 11425

NEW YORK, NEW HAVEN & HARTFORD Item No. 11426

MISSOURI PACIFIC Item No. 11427

SOUTHERN (black) Item No. 11428

Standard Pack: 6 \$135.00



Body Mounted E-Z Mate® Mark II Couplers





The readers of *Model Railroader* magazine voted the 2-8-0 *Consolidation* as 1998 "HO Locomotive of the Year" and 1998 "Product of the Year."





HO Scale K4 4-6-2 Pacific Steam Locomotive (Post War with Modern Pilot)

Built by the Pennsylvania Railroad in the early Twentieth Century, the K4 4-6-2 Pacifics went through numerous modifications and improvements during their many years of service. Nos. 3750 and 1361 are the only two remaining examples of the 425 K4's originally built.

Features include:

- DCC ready
- operating headlight
- 5 pole skew-wound motor
- all metal chassis with added weight
- blackened metal wheels & siderods
- all metal wheels with RP25 contours
- painted engineer & fireman figures
- post war paint scheme
- metal cut levers
- E-Z Mate® Mark II couplers

PENNSYLVANIA #3750 Item No. 84013

PENNSYLVANIA #1361 Item No. 84014

Standard Pack: б \$140.00



Body Mounted E-Z Mate® Mark II Couplers



HO Scale K4 4-6-2 Pacific Steam Locomotive (Pre-War with Slat Pilot)

This Pre-War K4 model is equipped with a distinctive slat pilot, which is affectionately known as a "chicken coop pilot." Based on a World War I-era prototype, the 4-6-2 features the unique Pennsy headlight and classic front end. Available in two roadnumbers, this Pre-War K4 has been re-tooled with a new boiler and cab.

Features include:

- DCC ready
- 5 pole skew wound motor
- operating headlight

- metal cut lever
- separately applied parts, including: injectors, pump, and piping
- painted crew figures
- all metal chassis
- die cast trailing truck
- RP25 metal wheels
- E-Z Mate® Mark II couplers

PENNSYLVANIA #5448

Item No. 84113

PENNSYLVANIA #5475

Item No. 84114

Standard Pack: 6 \$140.00







Body Mounted E-Z Mate® Mark II Couplers



HO Scale Class J 4-8-4 Locomotive

One of Bachmann's best-selling HO scale locomotives comes to the *Spectrum*[®] line with all new tooling and technology. The Class J 4-8-4 was the last mainline steam locomotive to run in the United States. Designed for optimum speed, the "J" once reached 115 mph during a land speed test until a hesitant engineer closed the throttle.

Features include:

- DCC ready
- operating headlight
- separately applied metal parts
- alligator cross heads
- see-through frame
- RP25 wheels
- E-Z Mate® Mark II couplers

NORFOLK & WESTERN #610 Item No. 82102

NORFOLK & WESTERN #611 Item No. 82103

Standard Pack: 6 \$185.00





HO Scale Maintenance of Way Vehicles

No railroad is complete without maintenance vehicles to keep things running smoothly. Never before available as ready-to-run models, we're pleased to offer three selfpropelled Maintenance of Way vehicles. A perfect addition to any post-steam railroad, the vehicles are available in standard safety yellow and are easily customizable.

Features include:

- self-propelled
- precision skew wound motor
- finescale interior detail
- die cast gravel load (per prototype)
- RP25 wheels
- E-Z Mate® Mark II couplers

SPEEDER with WORK CRANE & CART (not shown) Item No. 16946

BALLAST REGULATOR Item No. 16947


BALLAST VEHICLE with CRANE Item No. 16948

Standard Pack: 6 \$60.00



Body Mounted E-Z Mate[®] Mark II Couplers





٥

HO Scale Auxiliary Water Tender

Commonly called "water bottles" or "canteens," this large capacity tender was used between the 1930's and 1950's to expedite freight delivery by reducing the number of stops required for water pickup. Many of these were "homemade" by the railroads by converting existing oil or coal tenders. A perfect companion for the Class J 4-8-4, our version is based on a standard Norfolk & Western prototype.

Features include:

- operating directional lighting
- RP25 wheels
- E-Z Mate[®] Mark II couplers

PAINTED UNLETTERED (black) Item No. 89921

NORFOLK & WESTERN (black with maroon) Item No. 89922



NORFOLK & WESTERN

(black with yellow) Item No. 89923

BALTIMORE & OHIO Item No. 89924

Standard Pack: 6 \$32.00

Body Mounted E-Z Mate[®] Mark II Couplers









HO Scale Vanderbilt Medium-Length Tender

Designed to carry a greater capacity than its more typical contemporaries, the Vanderbilt tender was used by railroads all across the country. This medium-length tender is a "generic" model that hauled all types of material, including coal, water and oil.

Features include:

- DCC ready
 - backup light
 - extra side frames provided for customization
 - standard draw bar pin
 - four wheel pickup
 - blackened RP25 wheels
 - E-Z Mate® Mark II couplers

PAINTED UNLETTERED (Coal)

Item No. 89901



UNION PACIFIC (Coal) Item No. 89902

SOUTHERN PACIFIC (Oil) Item No. 89903

BALTIMORE & OHIO (Coal) Item No. 89904

Standard Pack: 6 \$39.00



Body Mounted E-Z Mate® Mark II Couplers

111



















HO Scale GE 44 Ton Diesel Switcher

First built in 1940, nearly 400 of these sturdy diesel locomotives were produced by General Electric for sale around the world. At 88,000 pounds, the 44 Ton Switcher was designed specifically as the heaviest allowable locomotive for one-man operation. Used primarily for light branchline and industrial work, the 44 Ton Switcher was equipped with caterpillar engines that generated approximately 400 horsepower. Last produced in 1956, many are still in operation today. A perennial favorite in the *Spectrum*[®] line, the 44 Ton Switcher has been upgraded with new superstructure tooling.

Features include:

- DCC ready
- directional headlights
- 5 pole, skew wound motor
- diecast chassis
- separately applied parts, including: grab irons, windshield wipers and handrails
- blackened RP25 wheels
- E-Z Mate® Mark II couplers

U.S. TRANSPORTATION CORPS (black) Item No. 80034

PAINTED UNLETTERED (yellow with safety stripes) Item No. 80035

PAINTED UNLETTERED (red with yellow stripes) Item No. 80036

UNDECORATED (not shown) Item No. 80037



PENNSYLVANIA Item No. 80038

NEW HAVEN Item No. 80039

BOSTON & MAINE Item No. 80040


SANTA FE Item No. 80041

Standard Pack: 6 \$60.00



Body Mounted E-Z Mate® Mark II Couplers





۵

U

RUM

HO Scale Heavyweight Passenger Cars

all items Standard Pack: 6

Features include:

- full, lighted interiors
- 12 wheel electrical pickup
- rubber diaphragms
- diecast, free-rolling trucks
- separately applied metal handrails
- full underbody detailing
- body-mounted swing coupler pockets
- RP25 wheel contours

PAINTED UNLETTERED (Pullman Green)

FOUR CAR SET (consists of one each: Coach, Combine, Diner & Observation cars) Item No. 89520 \$120.00









Body Mounted E-Z Mate[®] Mark II Couplers







PAINTED UNLETTERED (Pullman Green)

PULLMAN Item No. 89527 \$30.00





For illustration purposes, representative car styles are shown for each roadname. (Pullman cars are available only as listed.) To see the car styles offered as four car sets, refer to the Painted Unlettered models on page 113.



Body Mounted E-Z Mate[®] Mark II Couplers



HO Scale Heavyweight Passenger Cars

all items Standard Pack: 6

Features include:

- full, lighted interiors
- 12 wheel electrical pickup
- rubber diaphragms
- diecast, free-rolling trucks
- separately applied metal handrails
- full underbody detailing
- body-mounted swing coupler pockets
- RP25 wheel contours

NEW HAVEN

FOUR CAR SET (consists of one each: Coach, Combine, Diner & Observation cars) Item No. 89200 \$120.00

COACH Item No. 89205 \$30.00

PULLMAN Item No. 89207 \$30.00

PENNSYLVANIA RAILROAD (Post-War)

FOUR CAR SET (consists of one each: Coach, Combine, Diner & Observation cars) Item No. 89240 \$120.00

COACH (not shown) Item No. 89245 \$30.00

PULLMAN "Edgar Allan Poe" Item No. 89117 \$30.00

PENNSYLVANIA RAILROAD (Pre-War)

FOUR CAR SET (consists of one each: Coach, Combine, Diner & Observation cars) Item No. 89300 \$120.00

COACH Item No. 89305 \$30.00

114



For illustration purposes, representative car styles are shown for each roadname. (Pullman cars are available only as listed.) To see the car styles offered as four car sets, refer to the Painted Unlettered models on page 113.



Body Mounted E-Z Mate[®] Mark II Couplers



HO Scale Heavyweight Passenger Cars

all items Standard Pack: 6

Features include:

- full, lighted interiors
- 12 wheel electrical pickup
- rubber diaphragms
- diecast, free-rolling trucks
- separately applied metal handrails
- full underbody detailing
- body-mounted swing coupler pockets
- RP25 wheel contours

SANTA FE

FOUR CAR SET (consists of one each: Coach, Combine, Diner & Observation cars) Item No. 89310 \$120.00

COACH (not shown) Item No. 89315 \$30.00

PULLMAN "Echo Lake" Item No. 89147 \$30.00

UNION PACIFIC

FOUR CAR SET (consists of one each: Coach, Combine, Diner & Observation cars) Item No. 89320 \$120.00

COACH Item No. 89325

\$30.00

PULLMAN "Lake Crystal" Item No. 89027 \$30.00

GREAT NORTHERN

FOUR CAR SET (consists of one each: Coach, Combine, Diner "Minnesota" & Observation cars) Item No. 89330 \$120.00

COACH (not shown) Item No. 89335 \$30.00

PULLMAN "Buccaneer" Item No. 89037 \$30.00











For illustration purposes, representative car styles are shown for each roadname. (Pullman cars are available only as listed.) To see the car styles offered as four car sets, refer to the Painted Unlettered models on page 113.



Body Mounted E-Z Mate[®] Mark II Couplers



HO Scale Heavyweight Passenger Cars

all items Standard Pack: 6

Features include:

- full, lighted interiors
- 12 wheel electrical pickup
- rubber diaphragms
- diecast, free-rolling trucks
- separately applied metal handrails
- full underbody detailing
- body-mounted swing coupler pockets
- RP25 wheel contours

BALTIMORE & OHIO FOUR CAR SET

(consists of one each: Coach, Combine, Diner "Molly Pitcher" & Observation cars) Item No. 89340 \$120.00

COACH (not shown) Item No. 89345 \$30.00

PULLMAN "Loch Ness" Item No. 89047 \$30.00

NEW YORK CENTRAL

FOUR CAR SET (consists of one each: Coach, Combine, Diner & Observation "Detroit" cars) Item No. 89400 \$120.00

COACH Item No. 89405 \$30.00

NORFOLK & WESTERN

FOUR CAR SET (consists of one each: Coach, Combine, Diner & Observation cars) Item No. 89410 \$120.00

COACH Item No. 89415 \$30.00











For illustration purposes, representative car styles are shown for each roadname. (Pullman cars are available only as listed.) To see the car styles offered as four car sets, refer to the Painted Unlettered models on page 113.



Body Mounted *E-Z Mate** Mark II Couplers



17

HO Scale Heavyweight Passenger Cars

all items Standard Pack: 6

Features include:

- full, lighted interiors
- 12 wheel electrical pickup
- rubber diaphragms
- diecast, free-rolling trucks
- separately applied metal handrails
- full underbody detailing
- body-mounted swing coupler pockets
- RP25 wheel contours

SOUTHERN PACIFIC

FOUR CAR SET (consists of one each: Coach, Combine, Diner & Observation cars) Item No. 89420 \$120.00

COACH Item No. 89425 \$30.00

NASHVILLE, CHATTANOOGA, & ST. LOUIS

FOUR CAR SET (consists of one each: Coach, Combine, Diner & Observation cars) Item No. 89430 \$120.00

COACH (not shown) Item No. 89435 \$30.00

PULLMAN Item No. 89437 \$30.00


SOUTHERN

FOUR CAR SET (consists of one each: Coach, Combine, Diner & Observation cars) Item No. 89440 \$120.00

COACH (not shown) Item No. 89445 \$30.00

PULLMAN Item No. 89447 \$30.00





N Scale AcelaSM Express

an E-Z Track® set Item No. 24201 Standard Pack: 1

The high-speed passenger train that revolutionized rail travel comes to layouts everywhere courtesy of Bachmann Industries. As an official Amtrak licensee of the *Acela Express* train, Bachmann is proud to present this model in our award-winning *Spectrum*[®] line. Our *Acela Express* features the latest in technology and tool making, and its powerful locomotive can reach scale speeds of 150 mph or more. The *Acela Express* set comes complete with: dual locomotives (one powered, one non-powered), a first class passenger car, business class passenger car, and Cafe Acela car. Also included are a 19" radius, 48" x 38" nickel silver *E-Z Track*[®] oval, *Spectrum*[®] power pack, and VHS format video with assembly instructions.



Locomotive features:

- operating pantograph
- die cast gear towers and chassis
- 5 pole, skew-wound, precision balanced motor
- working directional headlights, ditch lights and markers
- close coupling drawbar
- DCC ready

Passenger Car features:

- tilting chassis to travel smoothly around curves at high speeds
- flush windows
- lighted interiors
- finescale interior detail including passenger seats and tables
- NMRA wheel flange profile





HO model shown for illustration purposes

A typical *Acelasm Express* consist includes: 2 Locomotives, 1 First Class, 1 Cafe Acelasm, 1 End-Business and 3 Business Class Cars. For separate sale cars to make up this arrangement, see the following page.





CAFE ACELASM



FIRST CLASS



BUSINESS CLASS



END-BUSINESS CLASS

Note: a typical AcelaSM Express train consist includes: 2 Locomotives, 1 First Class, 1 Cafe AcelaSM, 1 End-Business and 3 Business Class Cars.

For best performance and prototypical accuracy, the *AcelaSM Express* is recommended for use on curves with a minimum radius of 19 inches.

HO scale models shown for illustration purposes.

N Scale Acelasm Express Locomotives and Passenger Cars

Acela^{5M} Express locomotives and passenger cars are available individually. Modelers can accurately duplicate Amtrak's standard eight-car, high-speed commuter train by adding additional passenger cars to the Spectrum[®] Acela^{5M} Express train set (shown on the previous page with features listed). The separate sale cars also allow rail enthusiasts to build their own train one car at a time. Our separate locomotives and passenger cars have the same finescale details as the models in the ready-to-run set, and are part of our award-winning Spectrum[®] series.

Locomotives

DUAL LOCOMOTIVES #2006, #2007

(one powered, one non-powered) Item No. 81551 Standard Pack: 6 \$150.00



Passenger Cars

CAFE ACELASM #3312 Item No. 89971

FIRST CLASS #3208 Item No. 89972

BUSINESS CLASS #3528, 3429 or 3510 Item No. 89973

END-BUSINESS CLASS #3500 Item No. 89974

Standard Pack: 6 \$40.00



Trainmaster

an E-Z Track® set

Responsible for all areas of railroad operation on a daily basis, and reporting directly to corporate headquarters, is the *Trainmaster*. In honor of the hardworking men and women who bear this distinguished title, we offer three all-premium *Spectrum*[®] train sets.



UNION PACIFIC Item No. 24101 Standard Pack: 4

Standard Pack: 4

Poctrum







The Trainmaster comes complete with:

- a Spectrum[®] GE Dash 8-40CW diesel locomotive with diode directional headlights
- gondola
- plug door box car
- ACF covered center flow hopper
- reefer
- PS2 covered hopper

- wide vision caboose
- 39" x 24" oval of nickel silver *E-Z Track*® including 11 pieces curved track, 6 pieces of straight track and 1 curved plug-in terminal rerailer
- Spectrum[®] power pack
- helpful VHS video with assembly instructions











N Scale 2–8–0 Consolidation

In the tradition of our HO scale 2-8-0, this N scale Consolidation comes equipped with many of the same details found on its award-winning predecessor.

Features include:

- DCC ready
- precision motor
- metal motor and driver axle bearings
- operating headlight
- separately applied stack, domes and cab
- completely hidden drive train
- gear drive
- metal wheels under tender with pickup
- detailed cab interior
- separate sanding lines
- separate detail parts, including bell, whistle, pop valves and handrails
- builders plate
- operating couplers, front and rear
- die cast, finescale driver spokes

PAINTED UNLETTERED Item No. 81152

UNION PACIFIC Item No. 81153

BALTIMORE & OHIO Item No. 81154

SOUTHERN Item No. 81155

Standard Pack: 6 \$135.00





ale

v

octrum





WESTERN MARYLAND "FIREBALL" Item No. 81156

SANTA FE Item No. 81157

BOSTON MAINE Item No. 81158

NEW YORK CENTRAL Item No. 81159

MISSOURI PACIFIC LINES (not shown) Item No. 81160



Standard Pack: 6 \$135.00

Note: HO models shown on this page for illustration purposes.



















N Scale F7 A & B Units

Built by General Motors in the early 1950's, the F7 is one of the most recognizable locomotives of the diesel age. During its peak of popularity, the F7 outsold all locomotives from all other builders combined! Often referred to as "covered wagons" or "bulldogs," this locomotive was used for all railroad operations, including first class passenger service. Run throughout North America, many F7s are still in use today. Our powered A & B units are finished in accurate paint schemes used in the 1950's and early 1960's.

Features include:

- 5 pole skew wound motor
- pillow block bearings in gear towers
- new gear mechanism
- accurate nose contour
- operating headlight in A-unit
- teardrop windows
- diecast chassis
- all wheel pickup
- blackened wheels with NMRA wheel profile

SANTA FE (War Bonnet) Item No. 81252

BALTIMORE & OHIO Item No. 81253

NEW YORK CENTRAL Item No. 81254

ERIE LACKAWANNA Item No. 81255

SOUTH PACIFIC ("Black Widow") Item No. 81256

Standard Pack: 6 \$85.00 Perfect for Porcelain Village Collections

15

he popularity of porcelain village collections has increased dramatically over the past several years. With buildings, figures and trees trimmed for the holidays, the village collections are simply enchanting. But they're not complete! Every Christmas scene should have a traditional steam train running through it, and specifically, one that is appropriate to the scale of village collections.

Bachmann has an extensive line of trains and accessories ideal for porcelain villages. Our On30 scale products give you prototypically accurate O scale narrow gauge trains that run on space-saving HO track. Our wide selection of ready-to-run On30 train and trolley sets add fun and realism to your Christmas scene, and if you're looking to expand your existing layout, it's easier than ever with a large assortment of separate sale locomotives and rolling stock.

Wonderland Express®

an E-Z Track[®] set with E-Z Mate[®] couplers Item No. 25001 Standard Pack: 3

Beautifully decorated in rich, traditional Christmas colors, the *Wonderland Express*[®] train set comes complete with: a lighted 2-6-0 steam locomotive and tender, three lighted passenger cars, 56" x 38" oval of nickel-silver *E-Z Track*[®], magnetically-operated *E-Z Mate*[®] knuckle couplers on all cars, under-track magnet, *Spectrum*[®] power pack, and helpful VHS video with assembly instructions.

Colorado & Southern

an E-Z Track[®] set with E-Z Mate[®] couplers Item No. 25002 Standard Pack: 3

Green and gold is the color scheme of this handsome *Colorado & Southern* train set. The *Colorado & Southern* comes complete with: a lighted 2-6-0 steam locomotive and tender, three lighted passenger cars, 56" x 38" oval of nickel-silver *E-Z Track*[®], magnetically-operated *E-Z Mate*[®] knuckle couplers on all cars, under-track magnet, *Spectrum*[®] power pack, and helpful VHS video with assembly instructions.



ON30 - O SCALE NARROW GAUGE TRAINS THAT RUN ON HO TRACK





The participants in *Model Railroader* magazine's Reader's Choice Awards chose the passenger cars included in these sets as 1998 "O Scale Rolling Stock of the Year." And, as ready-to-run passenger sets, our On30 trains also garnered second place in the "Product of the Year" category, topped only by our own HO scale *Spectrum*[®] 2-8-0 Consolidation.

Pennsylvania

an E-Z Track[®] set with E-Z Mate[®] couplers Item No. 25003 Standard Pack: 3

Dramatically different in black, Tuscan red and gold, this *Pennsylvania* train set comes complete with: a lighted 2-6-0 steam locomotive and tender, three lighted passenger cars, 56" x 38" oval of nickelsilver *E-Z Track*[®], magnetically-operated *E-Z Mate*[®] knuckle couplers on all cars, under-track magnet, *Spectrum*[®] power pack, and helpful VHS video with assembly instructions.

North Pole Express

an E-Z Track[®] set with E-Z Mate[®] couplers Item No. 25006 Standard Pack: 3

To deliver toys to the Nation's smaller towns and villages, Santa uses his narrow gauge *North Pole Express*. With an elegant holiday paint scheme on its locomotive and coaches, this set brings the best in holiday cheer! The *North Pole Express* includes: a 2-6-0 steam locomotive with tender, three lighted passenger cars, 56" x 38" oval of nickel silver *E-Z Track*[®], magnetically-operated *E-Z Mate*[®] couplers on all cars, under-track magnet, *Spectrum*[®] power pack, and helpful VHS video with assembly instructions.



ON30 - O SCALE NARROW GAUGE TRAINS THAT RUN ON HO TRACK





The participants in *Model Railroader* magazine's Reader's Choice Awards chose the passenger cars included in these sets as 1998 "O Scale Rolling Stock of the Year." And, as ready-to-run passenger sets, our On30 trains also garnered second place in the "Product of the Year" category, topped only by our own HO scale *Spectrum*[®] 2-8-0 Consolidation.

Denver & Rio Grande Western

an E-Z Track[®] set with E-Z Mate[®] couplers Item No. 25008 Standard Pack: 3

The Denver & Rio Grande Western will take you back to the American railways of the late 1800's. Safely traverse the high altitudes of the Rocky Mountains in this exciting passenger train. In a bold yellow passenger car, witness cascading peaks and breathtaking views of beautiful mountain ranges. The Denver & Rio Grande Western set includes: a 2-6-0 steam locomotive with tender, three lighted passenger cars, 56" x 38" oval of nickel-silver E-Z Track[®], magneticallyoperated E-Z Mate[®] couplers on all cars, under-track magnet, Spectrum[®] power pack, and helpful VHS video with assembly instructions.



Silverton Flyer

an E-Z Track[®] set with E-Z Mate[®] couplers Item No. 25010 Standard Pack: 3

To transport precious ores from the busy mining town of Silverton, Colorado, "the Silverton Branch" was carved out of the Rockies by the Denver & Rio Grande Western. An amazing right-of-way blasted out of sheer canyon face earned the Silverton Branch designation as a National Civil Engineering Landmark. Inspiring awe to this day, this incredible feat was undertaken in 1882! Standing ready to travel this challenging terrain is our own *Silverton Flyer*. The *Silverton Flyer* comes complete with a 2-6-0 steam locomotive (with operating headlight), coal tender, box car, flat car, gondola, bobber caboose, 56" x 38" oval of nickel silver *E-Z Track*[®] with 12 pieces of curved track, 3 pieces of straight track and 1 plug-in terminal rerailer, *Spectrum*[®] power pack, and helpful VHS format video with assembly instructions.







The participants in *Model Railroader* magazine's Reader's Choice Awards chose the passenger cars included in this set as 1998 "O Scale Rolling Stock of the Year." And, as ready-to-run passenger sets, our On30 trains also garnered second place in the "Product of the Year" category, topped only by our own HO scale *Spectrum*[®] 2-8-0 Consolidation.



ON30 — O SCALE NARROW GAUGE TRAINS THAT RUN ON HO TRACK



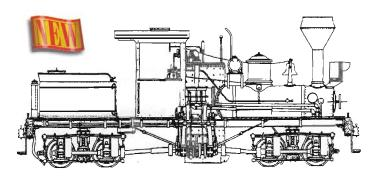
On30 Scale Village Street Car Set

an E-Z Track[®] set Standard Pack: 3

Our new Village Street Car Set features an electronic automatic reversing E-Z Track® system, which sends the trolley back and forth through town at a fixed speed. With the flick of a switch you can add character and fun to your holiday village or narrow gauge layout!

Includes:

- Street Car
- 4 pieces of 18" radius curved E-Z Track®
- 3 pieces of 9" straight E-Z Track®
- 1 piece of straight E-Z Track® with attached station house
- 1 Hayes bumper
- UL listed wall pack with on/off switch
- illustrated instruction manual



On30 Scale T-Boiler, Two Truck Shay Steam Locomotive

Our T-Boiler, Two Truck Shay steam locomotive is inspired by the 14-ton locomotives that were commonly used on late 19th to mid 20th Century logging railroads. Showing "backwoods ingenuity," these Shays were often customized to meet the needs of individual railroads. Each version of our On30 Shay has many features unique per roadname.

Features include:

- DCC ready
- die cast construction

- metal valve gear
- precision motor
- operating headlight
- separate metal detail parts
- three cab styles, including sheet metal, vertical wood and raised wood panel
- E-Z Mate[®] Mark II couplers, front and rear

GREENBRIER & BIG RUN LUMBER Item No. 25657

POCAHONTAS LUMBER CO. Item No. 25660

MIDWEST QUARRY & MINING CO. Item No. 25661

COLORADO MINING CO. Item No. 25662

LITTLE RIVER LOGGING CO. Item No. 25663

PAINTED UNLETTERED (black) Item No. 25699

Standard Pack: 3 \$275.00





Body Mounted E-Z Mate® Mark II Couplers





On30 Scale Narrow Gauge 2-6-0 Steam Locomotive and Tender

Features include:

- completely hidden drive train
- see-through clearance under boiler
- precision, 5 pole skew-wound can motor (with hardened carbon brushes)
- numerous metal detail parts (including headlight mount)
- finescale pilot
- sprung center axle for superior tracking performance and electrical pickup
- short-coupled tender with hand-tooled coal load



DENVER & RIO GRANDE WESTERN (Bumble Bee) Item No. 25218

COLORADO & SOUTHERN ltem No. 25223

PAINTED UNLETTERED Item No. 25299

Standard Pack: 6 \$150.00

Body Mounted E-Z Mate® Mark II Couplers

























On30 Scale Narrow Gauge 0-4-0 Porter

With a simple, compact design perfectly suited for sharp curves and rough track, the prototype of this 8-ton "teapot with character" hissed and puffed its way through the light branch lines and industrial railroads of the steam era.

Features include:

- Beuhler precision can motor
- metal motor bearings
- operating headlight
- completely hidden drive train
- gear drive
- separate detail parts, including diecast water tank & boiler, bell, whistle, pop valves and handrails
- separate sanding lines and piping
- detailed cab interior with operating cab light
- diecast, finescale drivers and spokes
- magnetically operated E-Z Mate® couplers, front and rear

PENNSYLVANIA

Item No. 25314

COLORADO & SOUTHERN Item No. 25323

GREENBRIER & BIG RUN LUMBER CO. Item No. 25357

LITTLE RIVER LOGGING CO. Item No. 25363

PAINTED UNLETTERED (vertical cab panel)

Item No. 25398

PAINTED UNLETTERED (horizontal cab panel) Item No. 25399

Standard Pack: 6 \$75.00





Body Mounted E-Z Mate® Mark II Couplers

0n30











On30 Scale 0-4-2 Porter

A great companion to our On30 0-4-0 is the 0-4-2 Porter. With its larger fuel bunker and trailing truck, the 0-4-2 was able to travel longer distances than its "little brother." Available for the first time as a ready-to-run model, the 0-4-2 will be a welcome addition to your On30 railroad.

Features include:

- precision skew wound motor
- operating headlight
- diecast boiler
- completely hidden drive train
- gear drive
- separate detail parts, including: bell, whistle, pop valves and handrails
- separate sanding lines and piping
- rounded siderods
- diecast, finescale drivers and spokes
- E-Z Mate® Mark II couplers

TIOGA LUMBER CO. Item No. 25559

POCAHONTAS

LUMBER CO. Item No. 25560

MIDWEST QUARRY & MINING CO.

Item No. 25561

COLORADO MINING CO. Item No. 25562

PAINTED UNLETTERED Item No. 25599

Standard Pack: 6 \$85.00



Body Mounted E-Z Mate[®] Mark II Couplers

On30 Scale Jackson & Sharp Narrow Gauge Coach

Features include:

15

chum

track powered lighting
removable roof
full, painted interior

Standard Pack: 6 \$35.00





GREAT NORTHERN Item No. 26311



BALTIMORE & OHIO Item No. 26312



PENNSYLVANIA Item No. 26314



c c c

15

<u>Arum</u>

DENVER & RIO GRANDE WESTERN Item No. 26318



The participants in *Model Railroader* magazine's Reader's Choice Awards voted our On30 passenger cars as 1998 "O Scale Rolling Stock of the Year."



Item No. 26323



WONDERLAND EXPRESS Item No. 26325



Body Mounted E-Z Mate[®] Mark II Couplers





On30 Scale Logging and Mining Cars

Standard Pack: 6

Based on cars named Large Scale Rolling Stock of the Year in *Model Railroader* magazine's Reader's Choice Awards, we offer three On30 Logging and Mining Cars. They all feature die cast frames and are packed three to a box.

SKELETON LOG CAR with RESIN LOGS

(not shown) Item No. 27391 \$75.00

WOOD SIDE DUMP CAR (not shown) Item No. 29801 \$60.00

V DUMP CAR (not shown) Item No. 29802 \$60.00



Body Mounted E-Z Mate[®] Mark II Couplers

Representative Large Scale rolling stock shown for illustration purposes.

On30 Trucks with Wheel Sets





DIE CAST PASSENGER TRUCKS Item No. 29902 Standard Pack: 6 \$15.00





0

S



Standard Pack: 6 \$25.00

Body Mounted E-Z Mate® Mark II Couplers







۵

pectrum



PAINTED UNLETTERED (silver) Item No. 27198



PAINTED UNLETTERED (black) Item No. 27199



Body Mounted E-Z Mate[®] Mark II Couplers





On30 Scale Gondola

Standard Pack: 6 \$25.00



۵

U

S

GREAT NORTHERN Item No. 27211



BALTIMORE & OHIO Item No. 27212



PENNSYLVANIA Item No. 27214






Body Mounted E-Z Mate[®] Mark II Couplers





PAINTED UNLETTERED Item No. 27299





On30 Scale Caboose (with lighted interior) Standard Pack: 6 \$35.00



۵

octrum

GREAT NORTHERN Item No. 27711



an 🔡 'an

BALTIMORE & OHIO Item No. 27712



PENNSYLVANIA Item No. 27714



COLORADO & SOUTHERN Item No. 27723



PAINTED UNLETTERED Item No. 27799



Body Mounted E-Z Mate[®] **Mark II Couplers**







Set design and photography by Ken Patterson

The 1876 Centennial Exhibition, which marked the 100th anniversary of our Nation's birth, was a showcase of the American spirit in industry and culture. Several locomotive manufacturers supplied motive power for the Exhibition's 3.5 mile passenger railroad, but a Baldwin 4-4-0 was the standout performer.

The Baldwin 4-4-0 went on to play a key role in the development and growth of U.S. narrow gauge railroads, and then served lines throughout the world. This style of locomotive was used more than any other in nearly every variety of service throughout the United States.

Features include:

- LED headlight
- polarity selector switch for operation according to NMRA standards or large scale model railroading practice
- smoke generator with on-off switch
- load-synchronized LED's in firebox and ashpan for realistic fire glow
- precision 5-pole can motor
- metal frame
- complete backhead detail including steam gauge with piping, throttle, sight glass fittings, and operating firebox door
- fully operational Stephenson valve gear with operating piston valves, Johnson bar and linkage
- HID PRODUCT CONFORMS TO THE

- separate detail parts, including: machined brass bell with metal clapper brass plated metal whistle and machined brass pop valves
- separate sanding lines
- metal handrails and piping
- woodgrain detail on planking
- end beams with nut, bolt and washer detail
- prototypical, sprung axle bearings
- chemically blackened, machined metal wheels
- fully detailed tender trucks with brake beams, hangers and shoes
- scale coupler pockets
 - The participants in *Model Railroader* magazine's Reader's Choice Awards chose our 4-4-0 locomotive as 2000 "Large Scale Locomotive of the Year."







PAINTED UNLETTERED Item No. 81394



BALTIMORE & LEHIGH Item No. 81395



EUREKA & PALISADE Item No. 81396



The participants in *Model Railroader* magazine's Reader's Choice Awards chose our 4-4-0 locomotive as 2000 "Large Scale Locomotive of the Year."





1:20.3 Large Scale 4-4-0 American Steam Locomotive (continued) Standard Pack: 1 \$799.95



SOUTH PACIFIC COAST Item No. 81397



DENVER & RIO GRANDE Item No. 81398




PAINTED UNLETTERED Item No. 81399



The participants in *Model Railroader* magazine's Reader's Choice Awards chose our 4-4-0 locomotive as 2000 "Large Scale Locomotive of the Year."



1:20.3 Large Scale 2–6–0 Mogul Steam Locomotive Standard Pack: 1 \$799.95



Along with a Baldwin 4-4-0, one of the prototypes of our new 2-6-0 hauled 4 million customers throughout the grounds of the 1876 Centennial Exhibition held in Philadelphia. That's an impressive record of service this model is sure to emulate.

Features include:

- LED headlight
- polarity selector switch for operation according to NMRA standards or large scale model railroading practice
- smoke generator with on-off switch
- load-synchronized LED's in firebox and ashpan for realistic fire glow
- precision 5-pole can motor
- metal frame
- complete backhead detail including steam gauge with piping, throttle, sight glass fittings, and operating firebox door
- fully operational Stephenson valve gear with operating piston valves, Johnson bar and linkage

- separate detail parts, including: machined brass bell with metal clapper, brass plated metal whistle and machined brass pop valves
- separate sanding lines
- metal handrails and piping
- woodgrain detail on planking
- end beams with nut, bolt and washer detail
- prototypical, sprung axle bearings
- chemically blackened, machined metal wheels
- fully detailed tender trucks with brake beams, hangers and shoes
- scale coupler pockets
- DCC ready









PAINTED UNLETTERED (black) Item No. 81492



Item No. 81493










ET & WNC Item No. 81494

arun



BALDWIN LOCOMOTIVE WORKS DEMO Item No. 81495



YELLOW PINE LUMBER COMPANY Item No. 81496









RIO GRANDE SOUTHERN Item No. 81497

ctrum



DENVER & RIO GRANDE WESTERN Item No. 81498



PAINTED UNLETTERED (Russian Iron) Item No. 81499





1:20.3 Large Scale 2-8-0 Narrow Gauge, Outside Frame Consolidation Standard Pack: 1

\$799.95

The 2-8-0 narrow gauge, outside frame steam locomotive was a powerhouse in a small package. Known affectionately as a "vest pocket" 2-8-0, the locomotive was practically the size of today's mini-vans. Sturdy and dependable, the 2-8-0 was a workhorse that out-performed many of its larger counterparts. Built by a variety of American locomotive builders, the Consolidation was a standard and integral part of almost every narrow gauge railroad. In fact, the 2-8-0 was exported to countries around the world as late as the 1950's. Our 2-8-0 Consolidation reproduces a 1920's Baldwin prototype that is still in use today. Restored to better-than-new condition in Virginia City, Montana, the 2-8-0 recently returned to limited operation in the fall of 2000 at the Halls of Baldwin museum.

Features include:

- DCC ready
- LED headlight
- smoke generator with on-off switch
- NMRA polarity switch
- load-synchronized LED's in firebox and ashpan for realistic fire glow
- precision can motor
- die cast gear box
- metal frame
- complete backhead detail including: steam gauge with piping, throttle, sight glass fittings, and operating firebox door
- fully operational Baker valve gear with Johnson bar
- separate detail parts, including: machined-brass bell with metal clapper, brass whistle and machined brass pop valves
- separate sanding lines
- metal handrails and piping
- end beams with nut, bolt and washer detail
- chemically blackened, machined metal wheels
- fully detailed tender trucks with brake beams, hangers and shoes



1:20.3 Large Scale 2-8-0 Narrow Gauge, Outside Frame Consolidation (continued) Standard Pack: 1 \$799.95



YELLOW PINE LUMBER COMPANY Item No. 81294



DEADWOOD CENTRAL Item No. 81295



WHITE PASS & YUKON Item No. 81296

1:20.3 Large Scale 2-8-0 Narrow Gauge, Outside Frame Consolidation (continued) Standard Pack: 1 \$799.95




SILVERTON & NORTHERN Item No. 81297

chum

2

۵



PAINTED UNLETTERED (black) Item No. 81298



PAINTED UNLETTERED (black with red & white trim) Item No. 81299

NATIONAL SALES OFFICE

1400 East Erie Avenue Philadelphia, PA 19124 U.S.A. Telephone: 215-533-1600 Fax: 215-744-4699 www.bachmanntrains.com

NEW YORK SHOWROOM

1107 Broadway Suite 711 New York, NY 10010 Telephone: 212-627-5958

UNITED KINGDOM

Bachmann Industries Europe, Ltd. Moat Way, Barwell Leicestershire LE9 8EY United Kingdom Telephone: 44-1455-841756 Fax: 44-1455-841787 www.bachmann.co.uk

GERMANY

Bachmann Industries Europe, Ltd. Niederlassung Deutschland Am Umspannwerk 5 D-90518 Altdorf Bei Nürnberg Germany Telephone: 49-9187-9722-0 Fax: 49-9187-9722-22 www.liliput.de

If your Bachmann train product should need service contact our service department at: Service Department • Bachmann Industries, Inc. 1400 East Erie Avenue • Philadelphia, Pennsylvania 19124 1-800-356-3910

For N scale 2-8-0 Consolidation product information, see pages 122-123 in the Spectrum[®] section of this catalog.

T

10 2120 22

И

UNION PACIFIC



BACHMANN°

1400 East Erie Avenue • Philadelphia, PA 19124 • U.S.A. Telephone: 215–533–1600 • Fax: 215–744–4699 www.bachmanntrains.com

Copyright ©2002, Bachmann Industries, Inc. All rights reserved. Printed in U.S.A.